# Teks club shoot

# **02 May 2015**

# **TEKS Shooting Club Secunda / Evander**

#### Stage 1: U will get them

#### Targets & number:8 IPSC Targets

3 No Shoot Targets 4Poppers

4 Plates

#### **Distance:** 2 – 18m

Number of rounds to be scored: 24

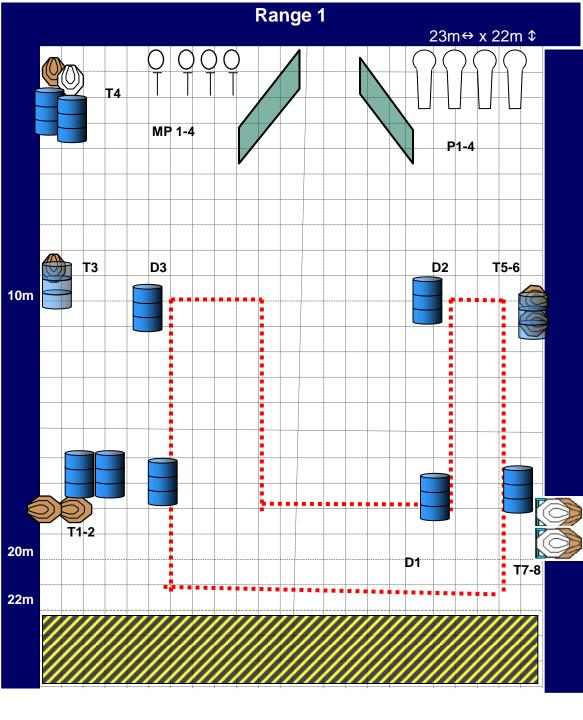
#### Possible points: 120

**Ready condition:** Fire arm unloaded ,Fire arm and mags placed flat on any drum or drums D1-3 Fire arm must point down range

### Time starts: Audible Signal

**Start position**: Shooter starts standing relaxed anyware in demarkated area facing downrange hands in the surrender position.

**Procedure:** On signal engage targets as they become visible, while remaining in the demarcated area



#### Stage 2: Barriers

Targets & number: 11 IPSC Targets

6 No Shoot Targets

1 Popper

1 Plate

Distance : 2 - 18m

Number of rounds to be scored:24

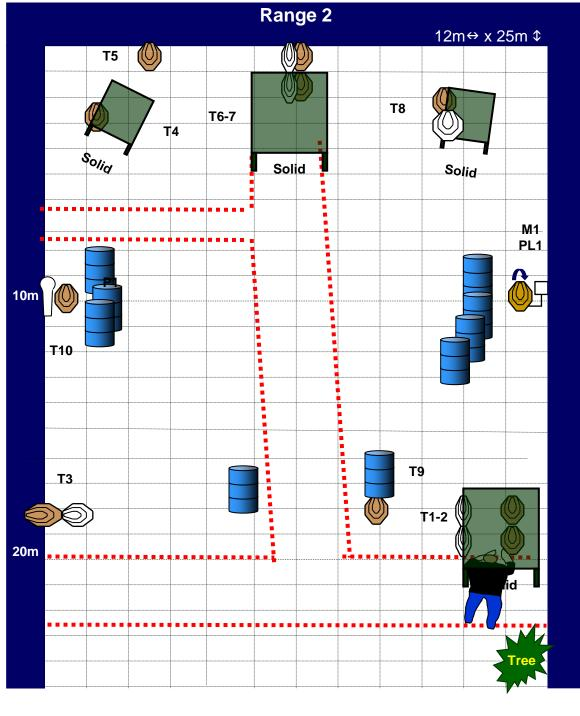
Possible points: 120

**Ready condition:** Fire arm loaded and holster (chamberd )

Time starts: Audible Signal

**Start position**: Shooter starts standing hands on demarcated area.

**Procedure:** On signal engage targets as they become visible, while remaining in the demarcated area.



#### Stage 3: Swinger

Type Course: Short Course.

Targets & number: 4 IPSC Targets

2 No Shoot Targets

1 Poppers

Distance: 5 - 11m

Number of rounds to be scored: 9

Possible points: 45

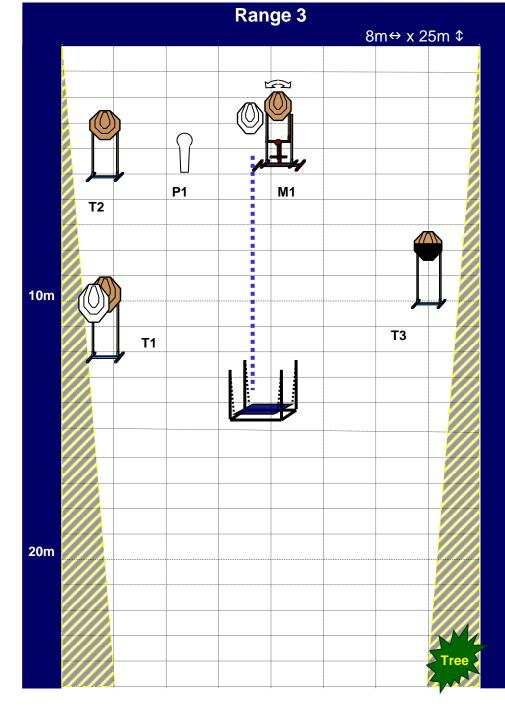
**Ready condition:** Gun loaded, and holsterd. (chamberd)

Time starts: Audible Signal.

**Start position**: Shooter starts standing on bridge with activating rope in strong hand.

**Procedure:** On signal activate the swinger and engage targets unsupported in any order from the bridge.

Swinger remains visible. and will carry miss shot penalties.



### Stage 4: Mini targets

Type Course: Short Course ,

Targets & number: 4 Mini Targets

Distance: 5-10 m

Number of rounds to be scored:8

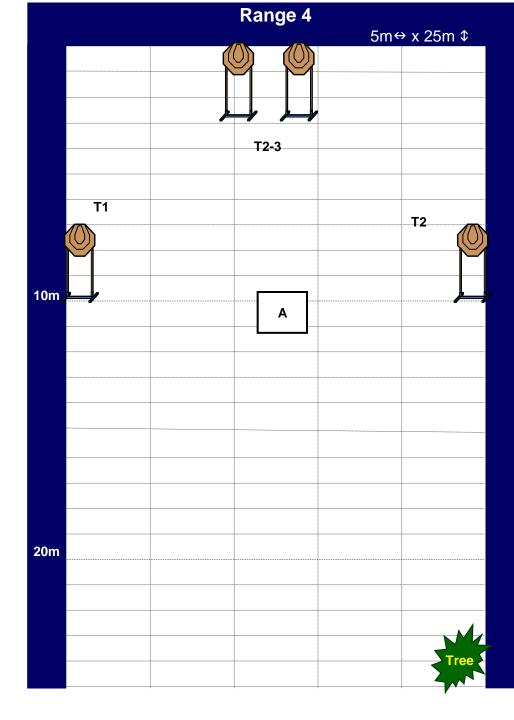
Possible points: 40

**Ready condition:** Fire arm loaded and holster (chamberd )

Time starts: Audible Signal,

**Start position**: Shooter starts standing in demarcated area ,hands in the surrender position .

**Procedure:** On signal engage targets while remaining in the demarcated area A



#### Stage 5 / Range 5

Targets & number: 7 IPSC Targets

1Popper/Activator

4 Plates

Distance: 1 - 12 m

Min. Rounds: 19

Possible points: 95

**Ready condition:** Gun loaded,and holstered (chamberd)

Time starts: Audible Signal

Start position: Shooter starts standing in A hands relaxed at sides facing downrange .

**Procedure:** On signal, engage targets as they become visible. Popper P1 activates swinger S1

Swinger remains visible. and will carry miss shot penalties.

Penalties: As per latest IPSC rules.

