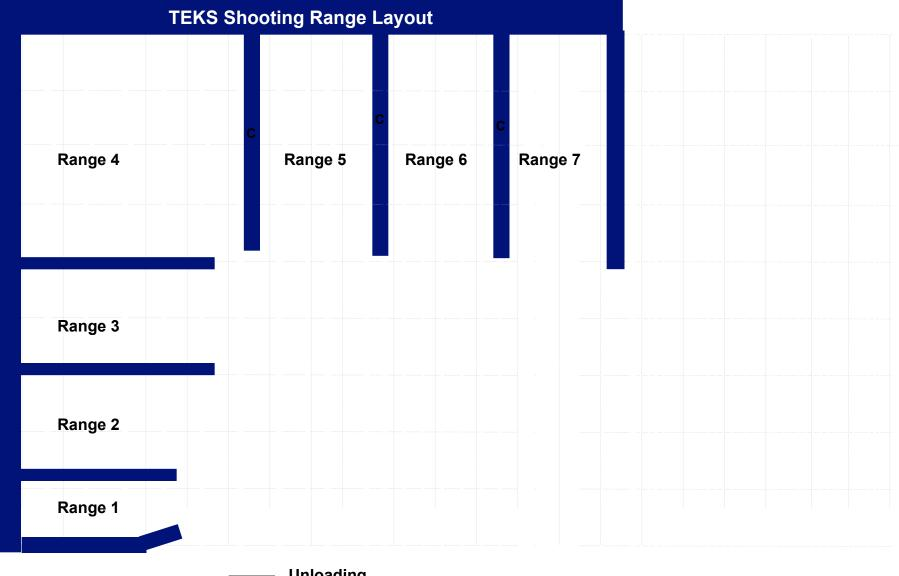
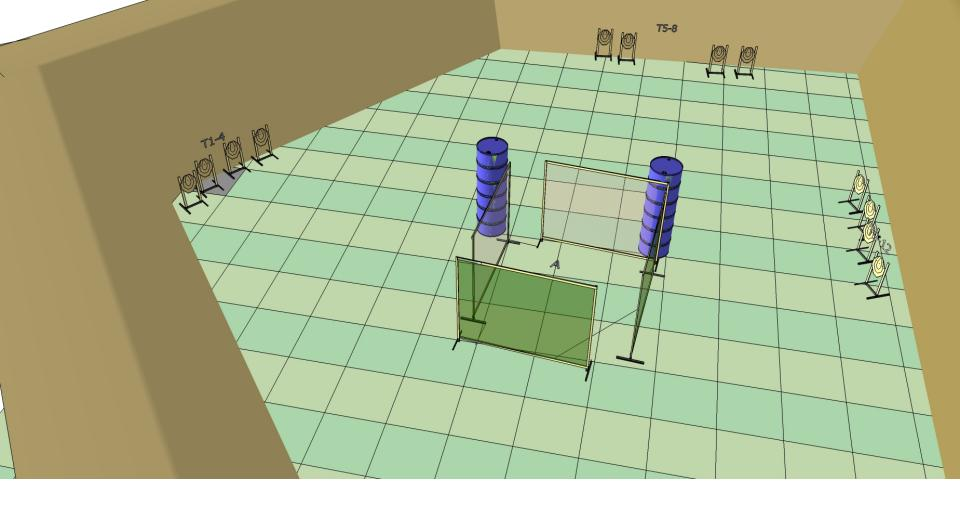
Teks Club 7

3 September 2016

TEKS Shooting Club TRICHARDT









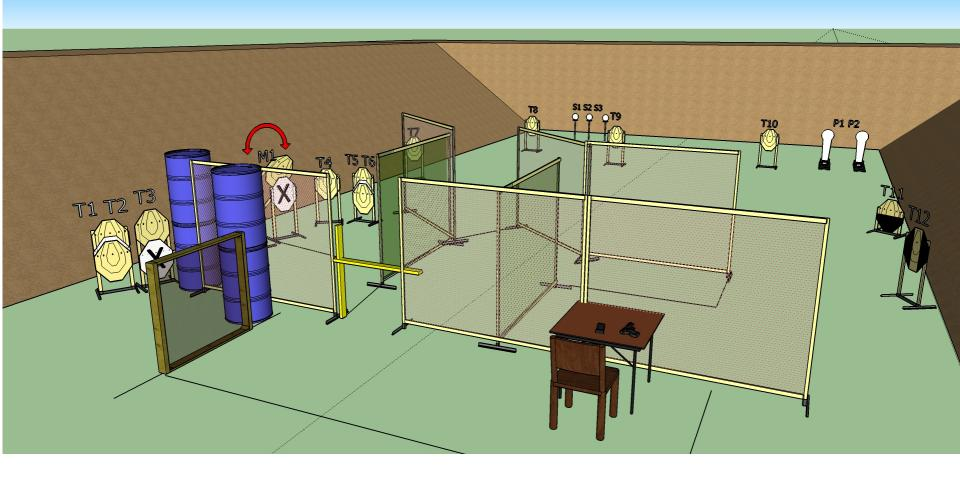
Stage 1 Range 1: Distance: 4-10m

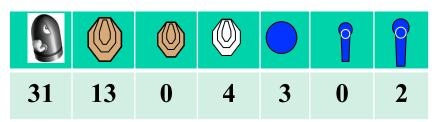
Ready condition: Gun loaded and holsterd.

Time starts: Audible Signal

Start position: Standing any where in demarcated area A

Procedure: On signal engage targets while remaining in the demarcated area.





Stage 2 Range 3:

used.

Distance: 2-11m

Ready condition: Gun loaded and placed on the table with all mags to be

Time starts: Audible Signal

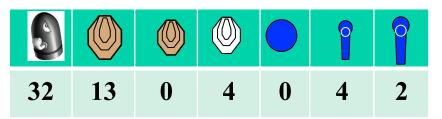
Start position: Sitting on chair hands on knees

Procedure: On signal engage targets while remaining in the demarcated area.

Swing arm will activate M1 that will remain visible.

Note Rule 9.4.2 Each hit visible on the scoring area of a paper no- shoot will be penalized minus 10 points up to a maximum of 2 hits per no-shoot .





Stage 3 Range 4: Distance:

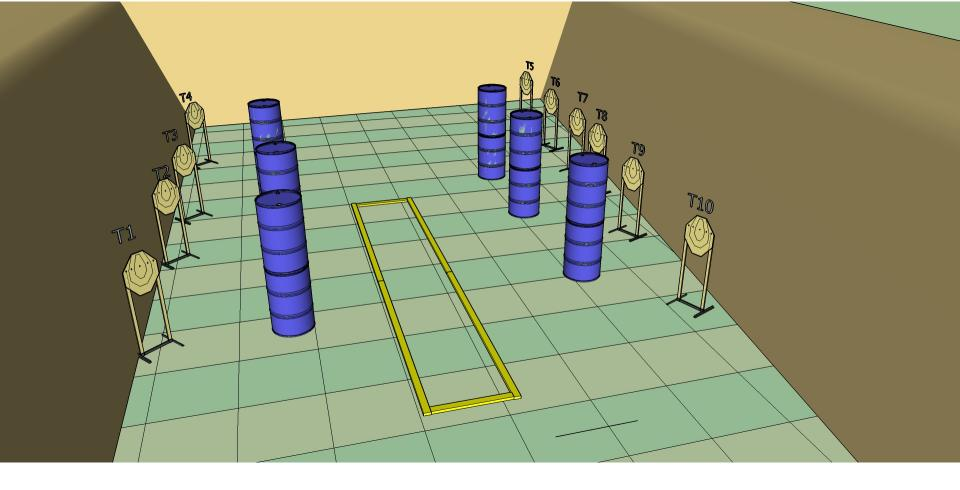
: 4-12m

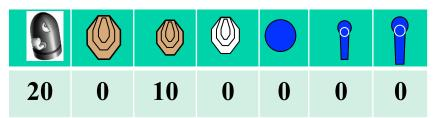
Ready condition: Gun loaded and holsterd.

Time starts: Audible Signal

Start position: Any where in A, hands above shoulders.

Procedure: On signal engage targets while remaining in the demarcated area.



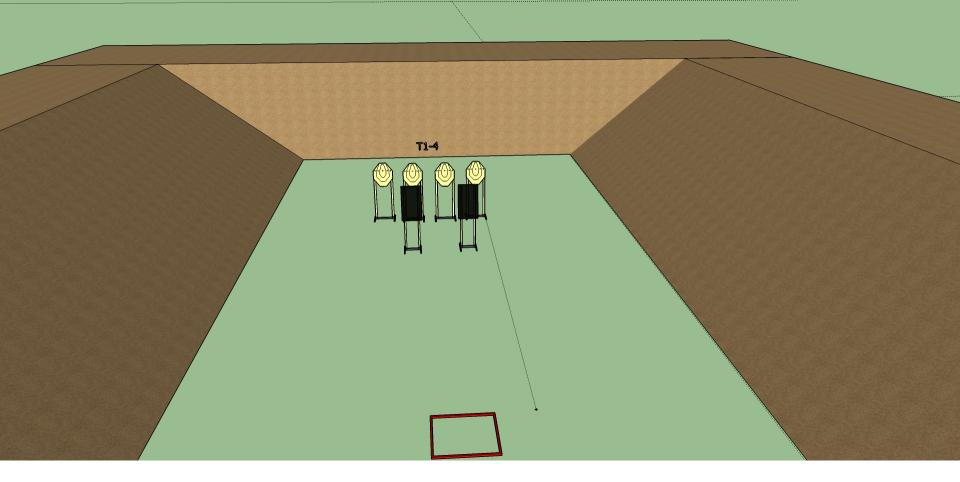


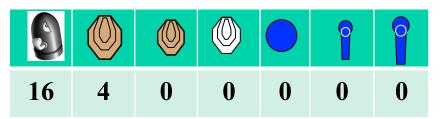
Stage 4 Range 6 Distance: 3-5m

Ready condition: Gun loaded and holsterd

Time starts: Audible Signal

Start position: Shoote starts any where in demarcated area, facing downrange. **Procedure:** On signal engage targets while remaining in the demarcated area





Stage 5 Range 7: Distance: 12m

Ready condition: Gun loaded and holsterd.

Time starts: Audible Signal

Start position: Standing in demarcated area, Hands above shoulders facing uprange. Procedure: On signal engage targets reload and reengage the targets, while remaining in the demarcated area.