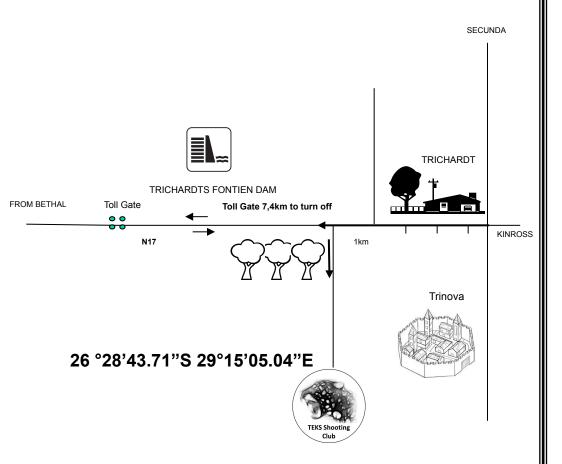
Teks Club shoot 1

04 FEBRUARY 2017

TEKS Shooting Club TRICHARDT

TEKS SHOOTING CLUB



STAGES

5 stages

112 rounds

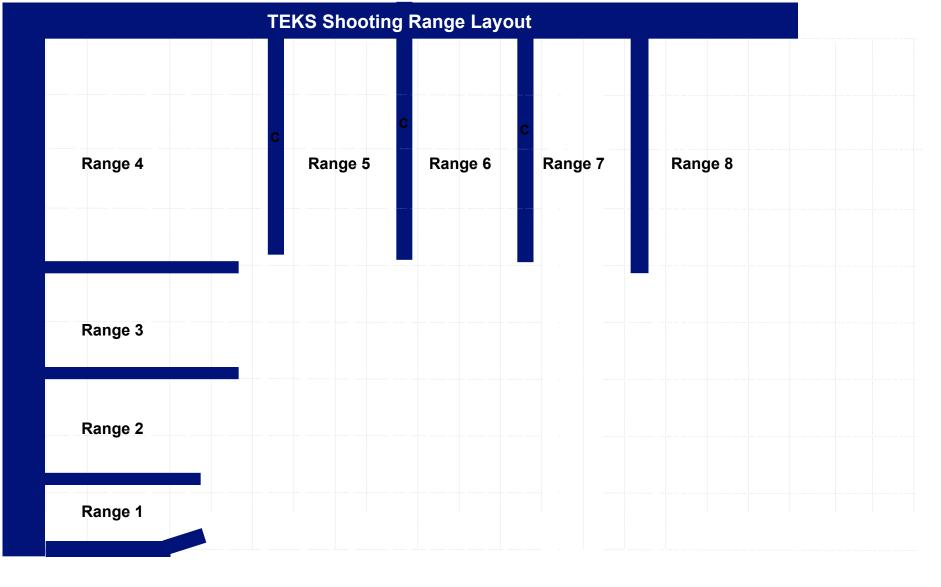
RULES

- The competition will be run according to the current IPSC rules.
- The wearing of eye and ear protection will be required during all stages of the match for participants and spectators
- No testing of the range equipment will be allowed prior to or during the match
- Additional non shoots or barricades may be added to stages to enhance safety of all competitors and spectators
- No bagging, unbagging will be allowed on the line
- Registration takes place from 07:30 to 08:30
- The RO briefing starts at 08:00
- The shooting competition commences 08:30-9:00

MATCH DIRECTOR: [Hendrik Engelbrecht]


ARBITRATORS: Will be appointed on the day

CHIEF RO: [Fanie Pretorius]





Parking Area (OUTSIDE RANGE AREA)



 17
 6
 2
 2
 1
 0
 0

Stage 1 Range 1: Distance: 2-11m

Ready condition:

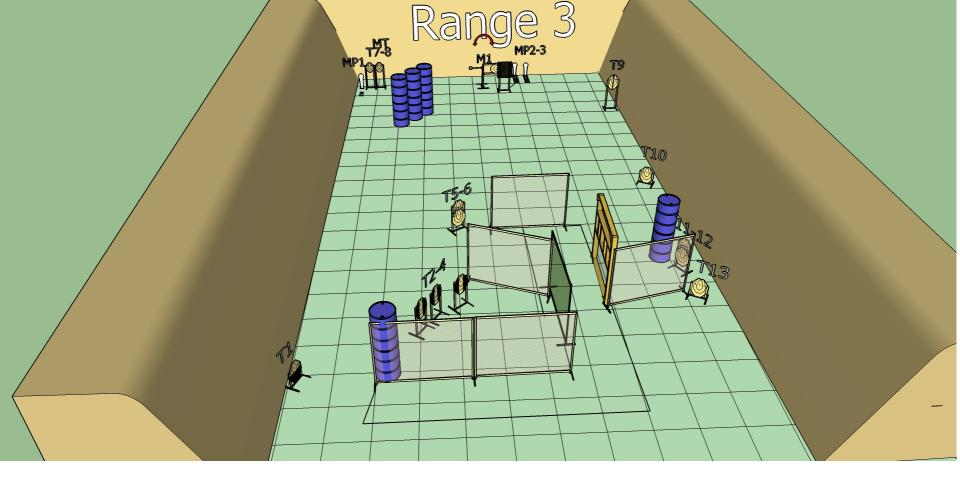
Time starts: Audible Signal

Start position: Standing any where in demarcated area.

Procedure: On signal engage targets while remaining in the

demarcated area.

NOTE: 270 RANGE



31 12 2 4 0 3 0

Stage 3 Range 3: Distance: 2-17m

Ready condition:


Time starts: Audible Signal

Start position: Standing any where in demarcated area.

Procedure: On signal engage targets while remaining in the demarcated

area.

MP2 will activate M1, M1 will remain visible.



 32
 14
 0
 4
 1
 3
 0

Stage 4 Range 4: Distance: 6-12m

Ready condition:

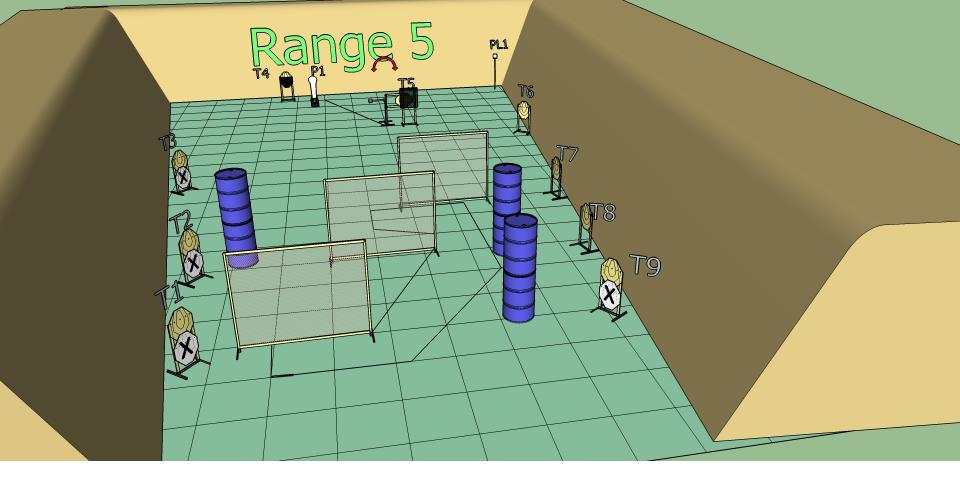
Time starts: Audible Signal

Start position: Seated on chair back against backrest, hands above

shoulders as demonstrated.

Procedure: On signal engage targets while remaining in the demarcated

area.



 20
 9
 0
 4
 1
 0
 1

Stage 5 Range 5 Distance: 8-12M

Ready condition:


Time starts: Audible Signal

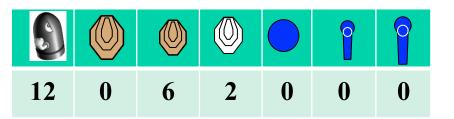
Start position: Standing in demarcated area,

hands above shoulders, heels touching brandring as demonstrated. **Procedure:** On signal engage targets while remaining in the demarcated

area.

PP1 will activate M1,M1 (T5) wil remain visible.





Stage 7 Range 7: Distance: 5-9m

Ready condition:

Time starts: Audible Signal

Start position: Standing in demarcated facing downrange

heels touching brandring as demonstrated.

Procedure: On signal engage targets while remaining in the

demarcated area.