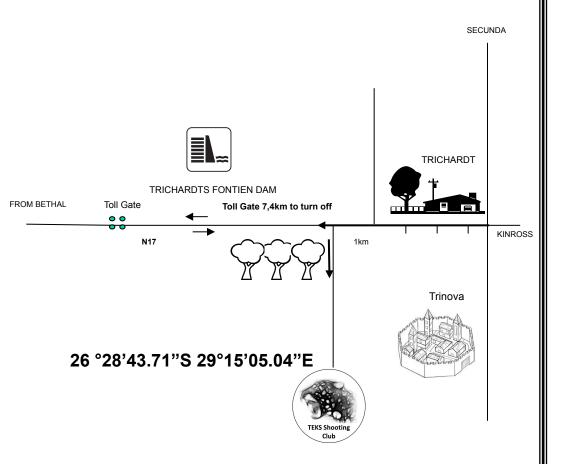
Teks Club shoot

3 June 2017

TEKS Shooting Club TRICHARDT

TEKS SHOOTING CLUB



STAGES

6 stages

125 rounds

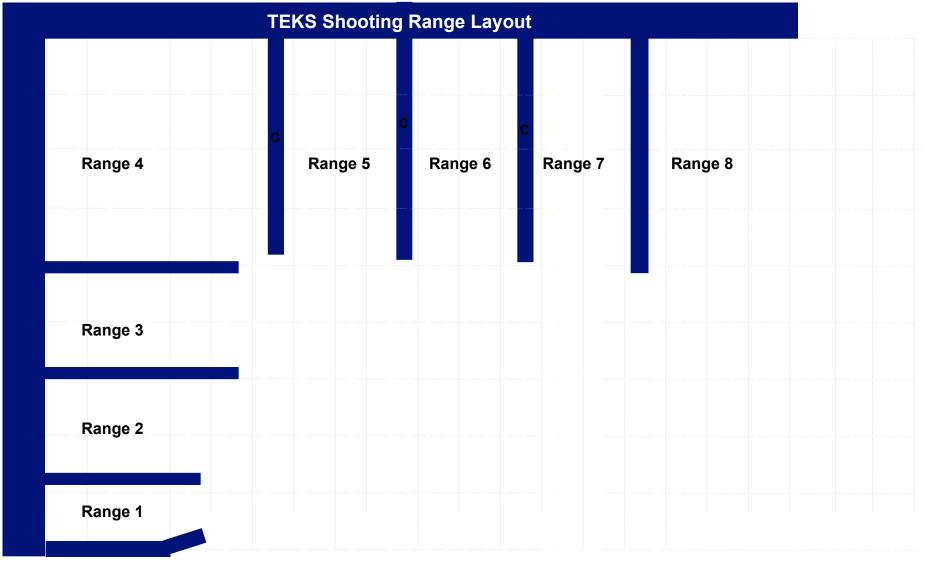
RULES

- The competition will be run according to the current IPSC rules.
- The wearing of eye and ear protection will be required during all stages of the match for participants and spectators
- No testing of the range equipment will be allowed prior to or during the match
- Additional non shoots or barricades may be added to stages to enhance safety of all competitors and spectators
- Registration takes place from 09:00 to 09:30
- Range building starts at 9:30

MATCH DIRECTOR: [Hendrik Engelbrecht]


ARBITRATORS: Will be appointed on the day

CHIEF RO: [Fanie Pretorius]





Parking Area (OUTSIDE RANGE AREA)



20 7 0 yes 0 6 0

Stage 1 Range 2: Distance: 4-15m

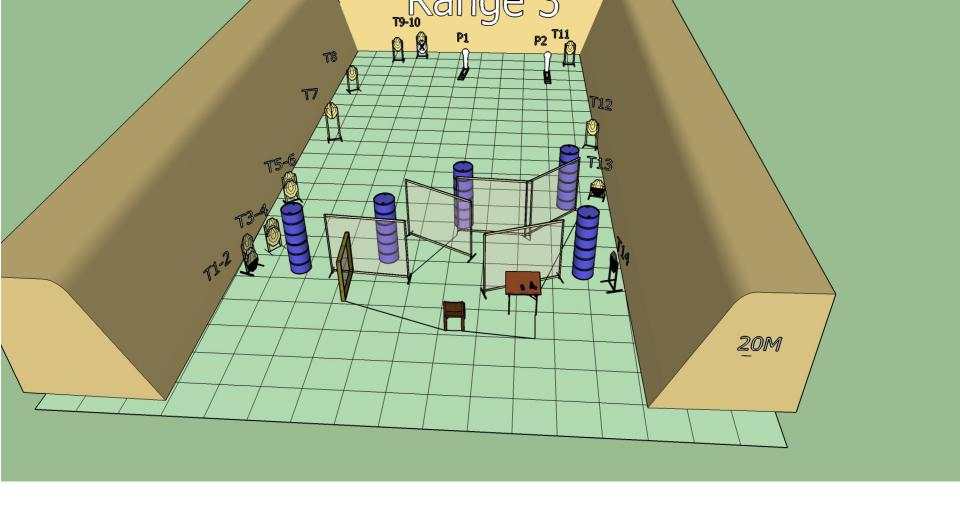
Ready condition:

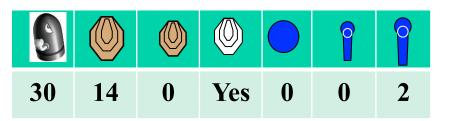
Time starts: Audible Signal

Start position:

Procedure: On signal engage targets while remaining in the

demarcated area.





Stage 2 Range 3: Distance: 2m-15M

Ready condition: Gun loaded chamber empty, placed on


the table as demonstrated with all mags to be used

Time starts: Audible Signal

Start position: Seated on chair back against backrest.

Procedure: On signal engage targets while remaining in

the demarcated area



30 14 0 Yes 0 0 2

Stage 3 Range 4: Distance: 5-12m

Ready condition:

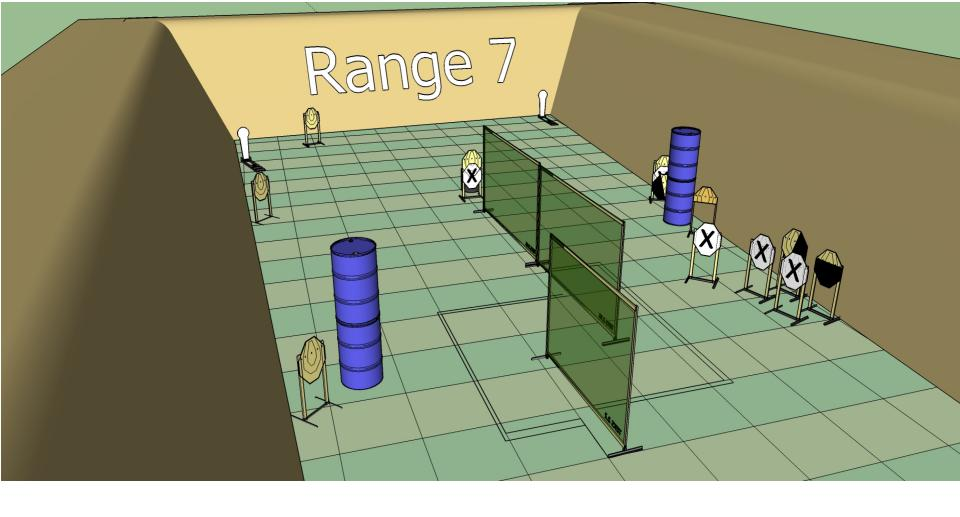
Time starts: Audible Signal

Start position: Standing anywhere in demarcated area.

Procedure: On signal engage targets while remaining in the demarcated

area.

P1 will activate M7, M7 will remain visible.



20 9 0 Yes 0 2 0

Stage 4 Range 5 Distance: 4-12M

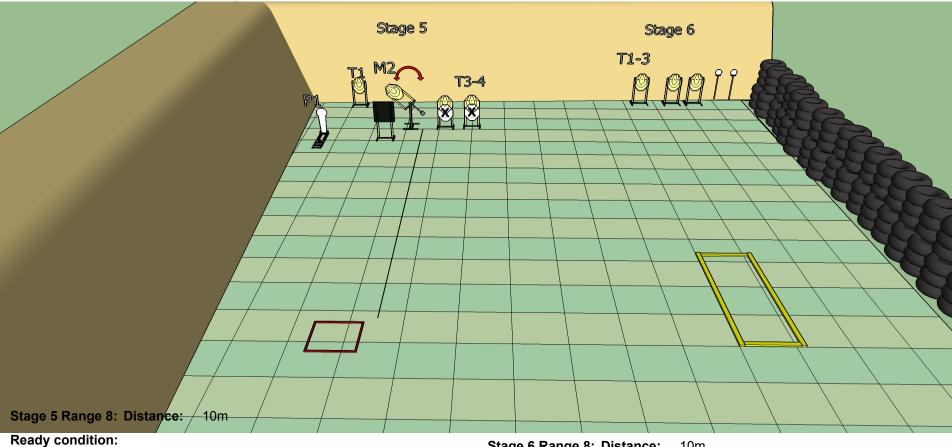
Ready condition:

Time starts: Audible Signal

Start position: Standing anywhere in demarcated area.

Procedure: On signal engage targets while remaining in the demarcated

area.



Time starts: Audible Signal

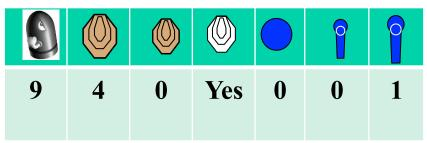
Start position: Standing in demarcated area facing downrange and

holding rope in both hands.

Procedure: On signal engage targets while remaining in the demarcated

area.

Shooter will activate M2, M2 will remain visible.



Stage 6 Range 8: Distance: 10m

Ready condition: Gun unoaded , placed on the mat in front of you as demonstrated with all mags to be used.

Time starts: Audible Signal

Start position: Prone in the demarcated area hands behind neck.

Procedure: On signal engage targets while remaining in the demarcated

area.

