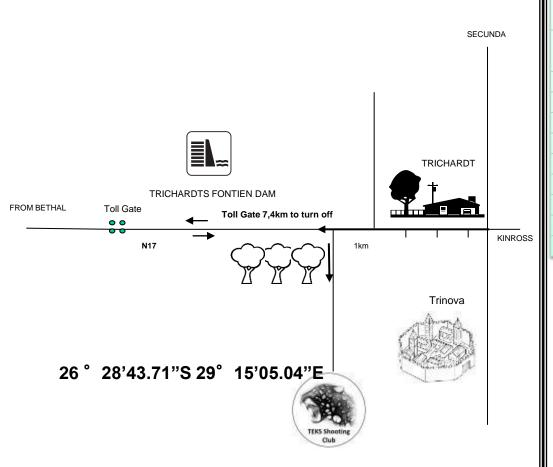
# TEKS CLUB Shoot #6 05/06 September 2020 **TEKS Shooting Club TRICHARDT** V1

#### **TEKS SHOOTING CLUB**



# **STAGES**

Stage	Range	Rounds Pistol /PCC	Rounds Rifle	Rounds Shotgun	
1	1	16	16		
2	2	28	28		
3	4	16	16		
4	5	9		9	
5	7	18		18	
6	8	22		22	
Total		109	60	49	

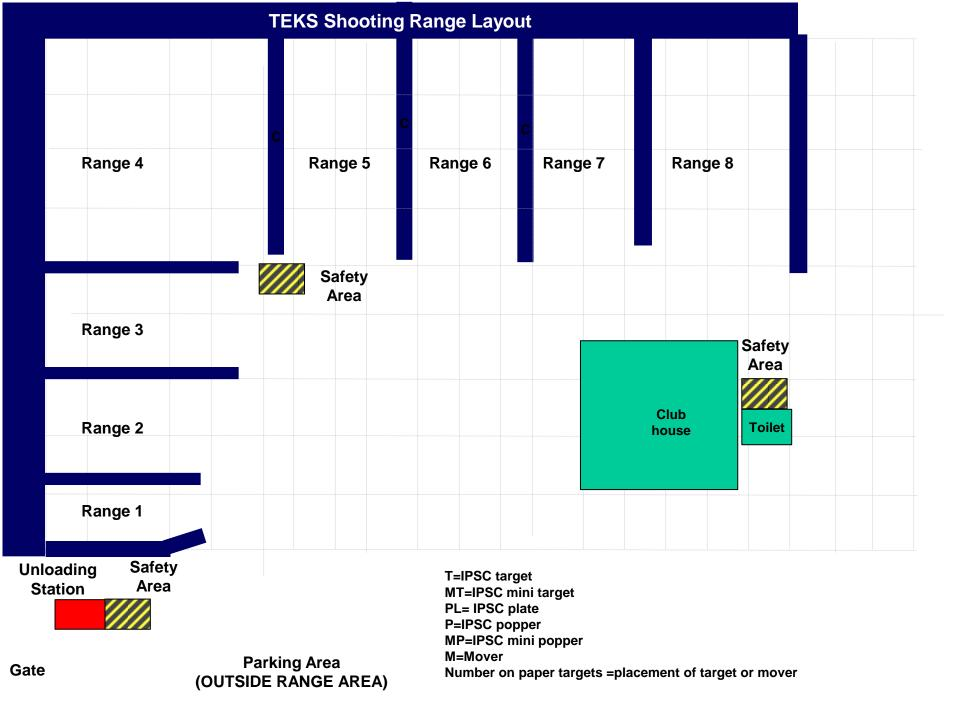
#### <u>RULES</u>

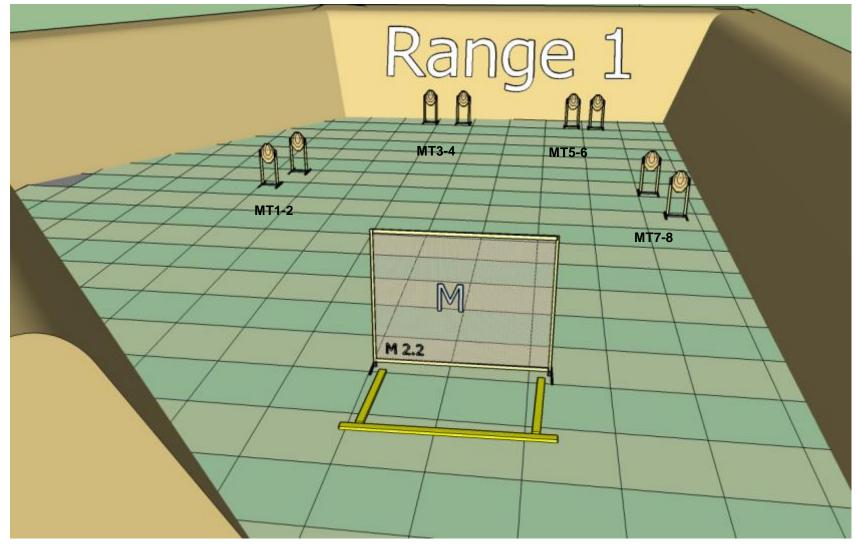
- The competition will be run according to the current IPSC rules.
- The wearing of eye and ear protection will be required during all stages of the match for participants and spectators
- Additional non shoots or barricades may be added to stages to enhance safety of all competitors and spectators
- Registration takes place from 09:00 to 09:30
- The RO briefing starts at 09:00
- The shooting competition commences 9:45
- You can shoot Pistol or Rifle and Shotgun or Pistol and Shotgun
- Or Pistol on Saturday and Rifle and Shotgun on Sunday
- Or Rifle and Shotgun on Saturday and Pistol on Sunday
- Safety flag for long guns are compulsory.

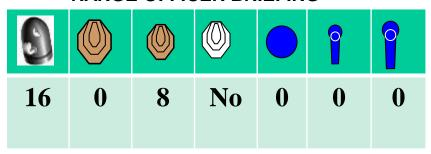
MATCH DIRECTOR: [Jan Strydom]

ARBITRATORS: Will be appointed on the day

RM: [Fanie Pretorius]







Stage 1 Range 1:

Distance:

15m

Pistol, PCC or Rifle

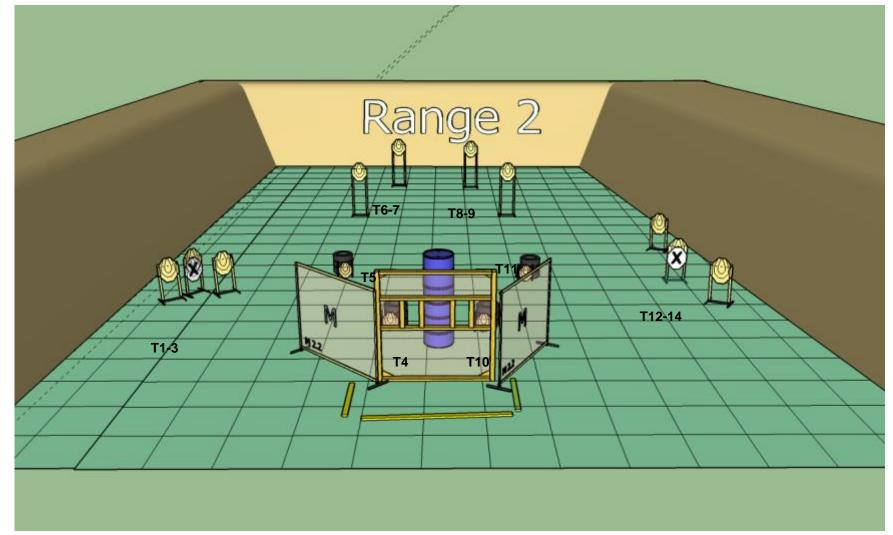
Ready condition: Unloaded / Option 3

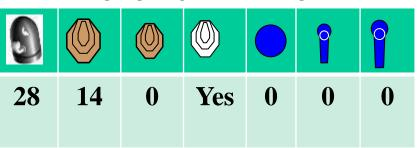
Time starts: Audible Signal

Start position:

Procedure: On signal engage targets while remaining in the

demarcated area.





Stage 2 Range 2: Distance: 2-16m

Pistol, PCC or Rifle

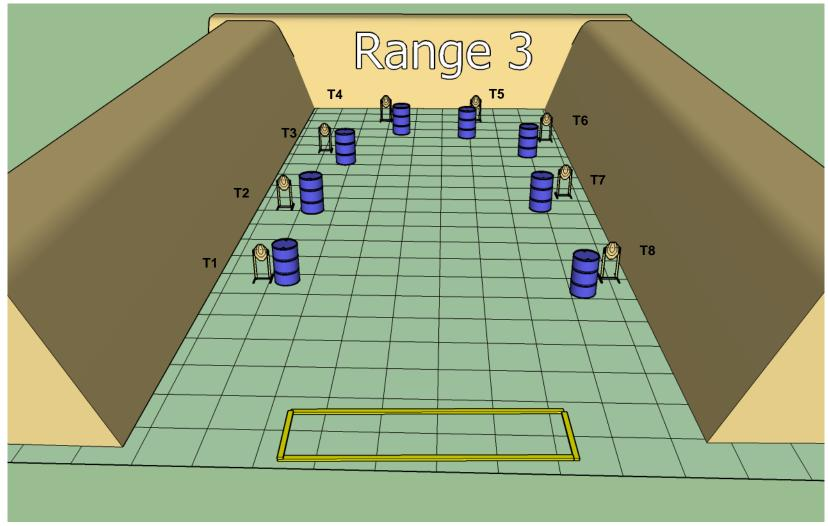
Ready condition: Loaded / Option 1

Time starts: Audible Signal

Start position:

Procedure: On signal engage targets while remaining in the

demarcated area.



 16
 8
 0
 No
 0
 0
 0

Stage 3 Range 3: Distance: 10-20 M

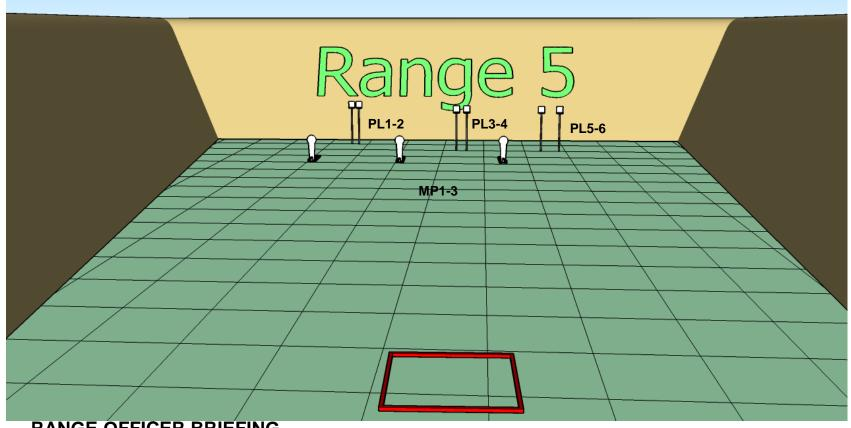
Pistol, PCC or Rifle

Ready condition: Loaded / Option 1

Time starts: Audible Signal

Start position: Anywhere in demarcated area

Procedure: On signal engage targets while remaining in the demarcated area



0 3 0 0 No 6

Stage 4 Range 5: Distance: 10 - 15 M


Pistol ,PCC or Shotgun (Bird Shot) Ready condition: Loaded / Option 1

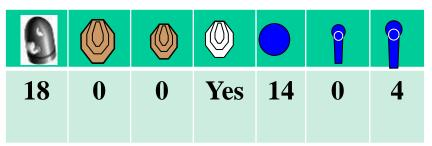
**Time starts**: Audible Signal

Start position:

Procedure: On signal engage targets while remaining in the demarcated area

Notes to range builders:. P1-2 and P3-4 are to be close enough to allow 2 hits per shotgun shot.





Stage 5 Range 6: Distance: 10 - 15 M

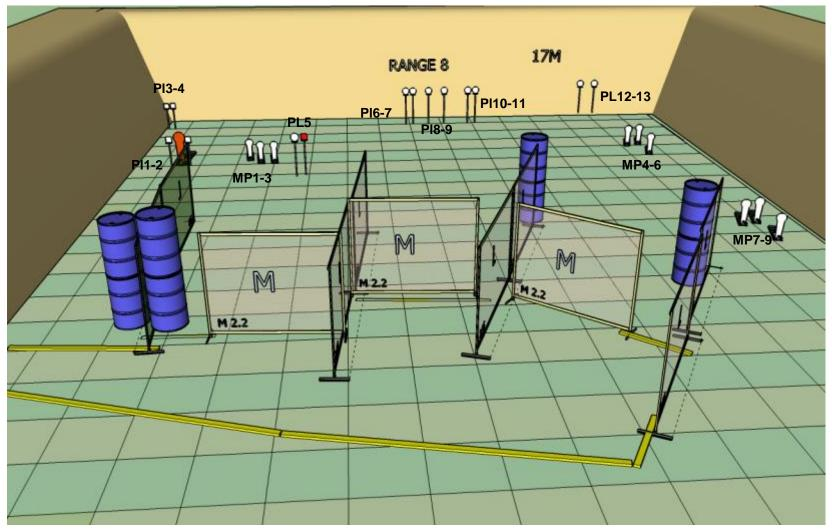
Pistol, PCC or Shotgun (Bird Shot)
Ready condition: Loaded / Option 1

Time starts: Audible Signal

Start position: Anywhere in demarcated area

Procedure: On signal engage targets while remaining in the demarcated area

Note to range builders: PL1-2, PL3-4, PL5-6, PL9-10 to be closed enough to allow 2 hits per shotgun shot. P1-2 only visible at A. PL3-6 only visible at B. PL9-12 only visible at C. P3-4 only visible at D.



22 0 0 Yes 13 9 0

Stage 6 Range 8 Distance: 8 - 20 M

Pistol, PCC of Shotgun (Bird Shot)

Ready condition: Loaded / Option 1

Time starts: Audible Signal

Start position: Anywhere in demarcated area

Procedure: On signal engage targets while remaining in the demarcated area

Notes: PI3-4, PI6-7, PI10-11 are to be close enough to allow 2 hits per shotgun shot.