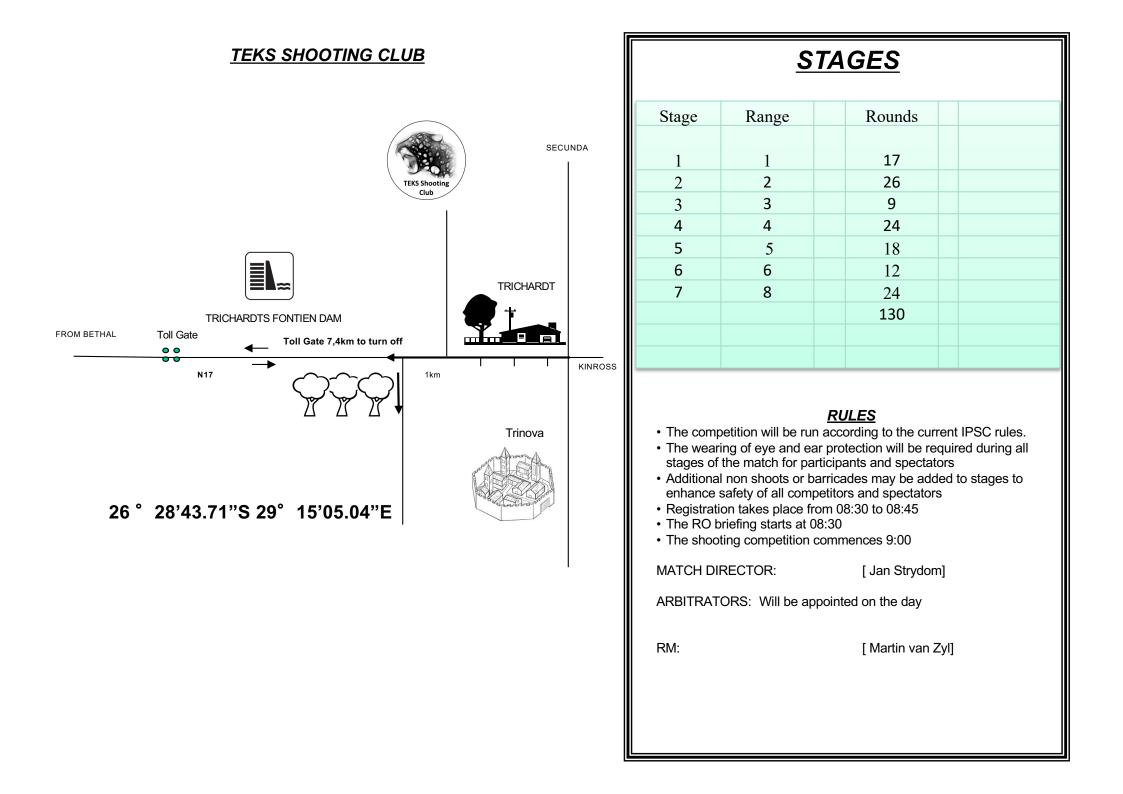
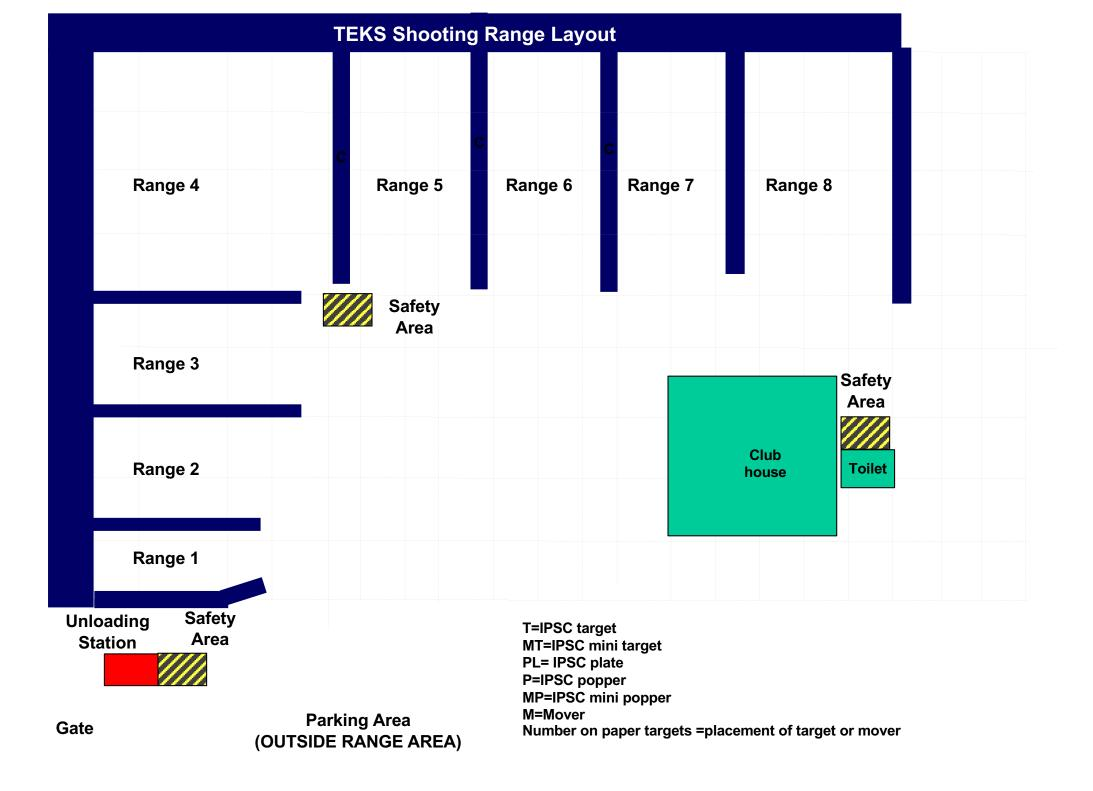

Teks Club shoot 4

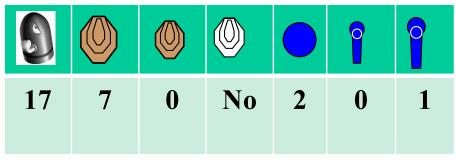
30 / 1 May 2022

TEKS Shooting Club TRICHARDT









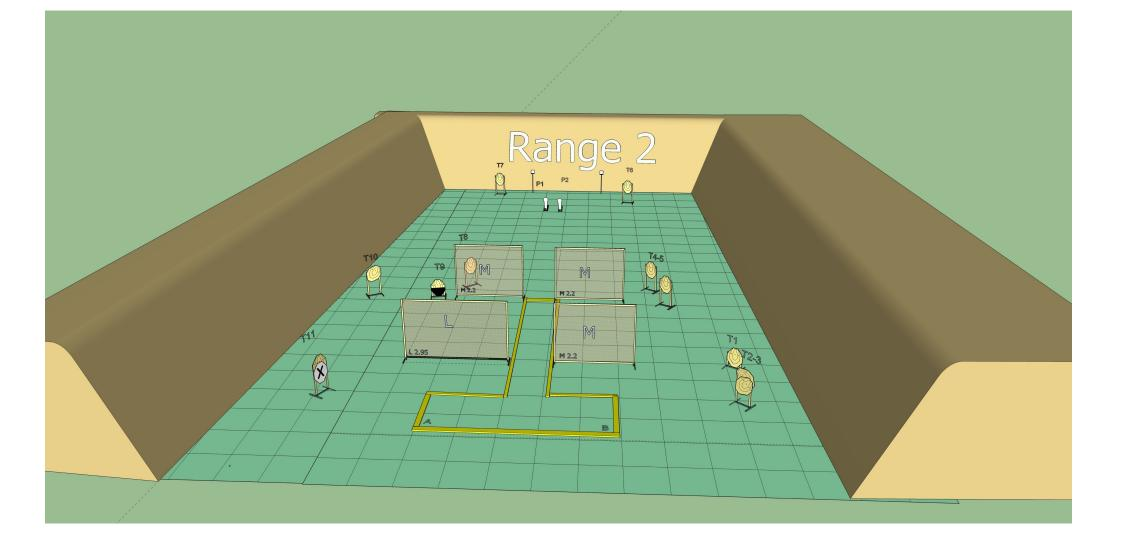
Stage 1 Range 1: Distance: 8 -12 m

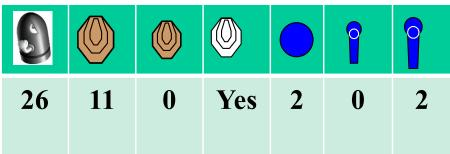
Ready condition: PCC :Option 1

Time starts: Audible Signal


Start position: Standing anywhere in the demarcated area facing downrange

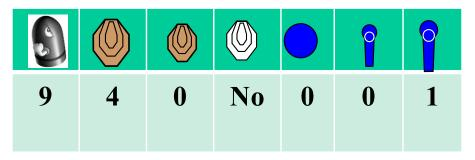
Procedure: On signal engage targets while remaining in the demarcated area. P1 activates M4 it will remain visible at rest



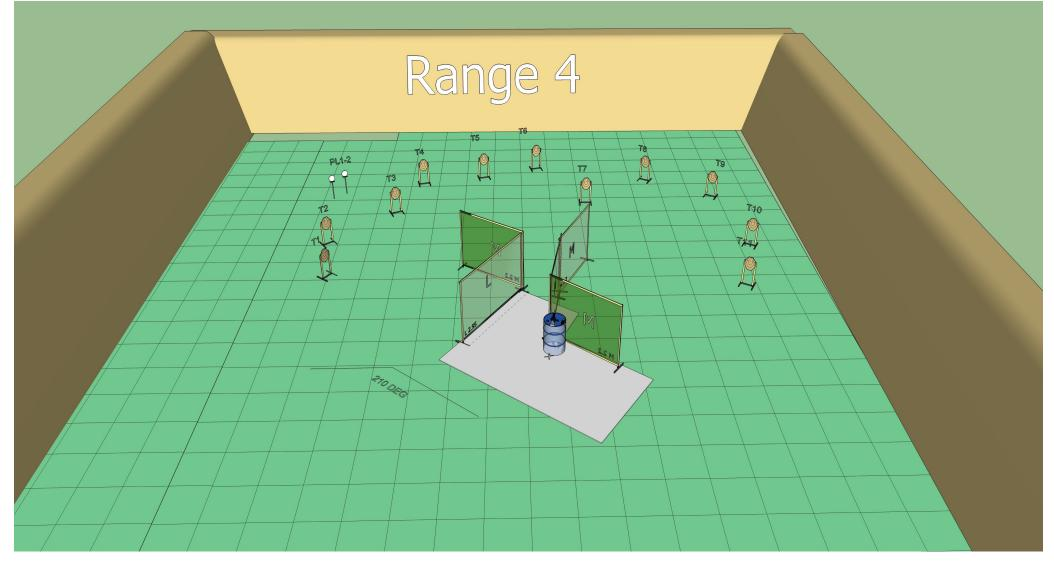


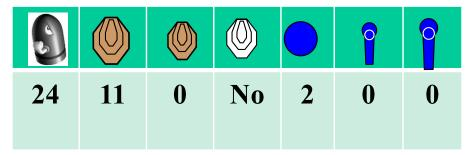
Stage 2 Range 2:Distance:3-18mReady condition:PCC :option 1Time starts:Audible SignalStart position:Standing both heels touching A or BProcedure:On signal engage targets while remaining in the demarcated area





Stage 3Range 3:Distance: 12 MReady condition :PCC option 1Time starts: Audible SignalStart position: Standing anywhere in the demarcated area facing downrangeProcedure: On signal engage targets while remaining in the demarcated areaP1 will activate M1 it will disappear





Stage 4 Range 4: Distance: 12M

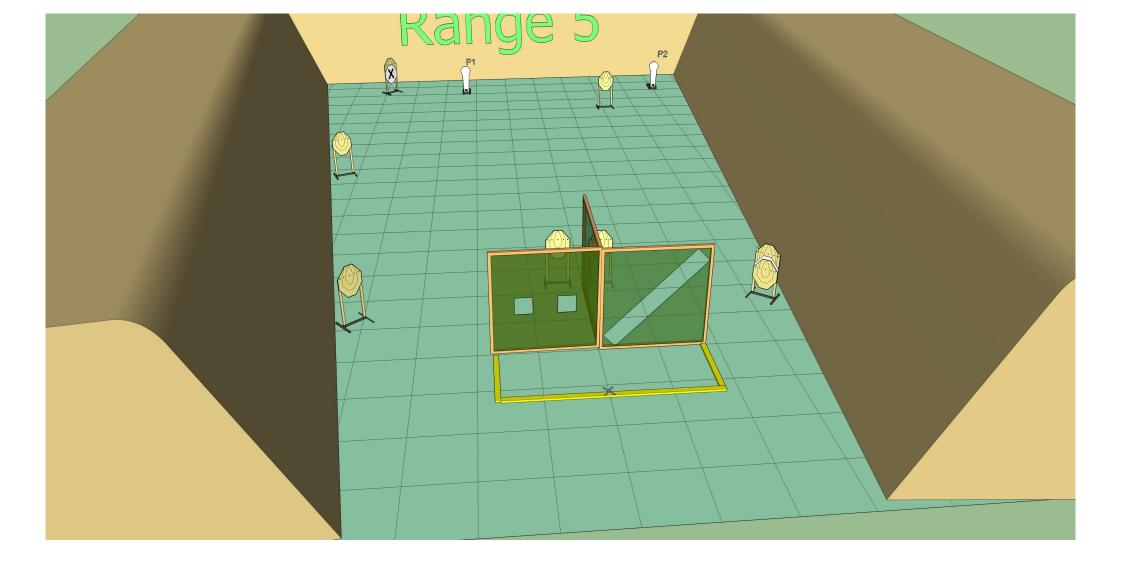
Ready condition : HG Unloaded chamber and magwell empty placed on the drum as indicated with all magazines

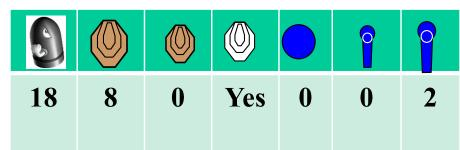
PCC :Option 3. Firearm placed on the drum

Time starts: Audible Signal

Start position: Start behind the drum as demonstrated

Procedure: On signal engage targets while remaining in the demarcated area





Stage 5 Range 5:

Distance: M7-12


Ready condition :

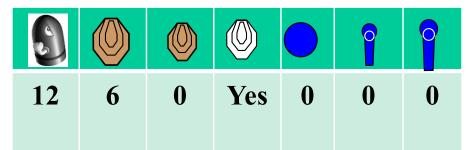
:PCC option 1

Time starts: Audible Signal

Start position: Standing both heels touching X

Procedure: On signal engage targets while remaining in the demarcated area





Stage 6 Range 6:

Distance:


4-11M

Ready condition PCC Option 1

Time starts: Audible Signal

Start position: Standing anywhere in the demarcated area facing downrange HG: hands above shoulders.

Procedure: On signal engage targets while remaining in the demarcated area.



Stage 7 Range 8: Distance: 7-12M

Ready condition :HG unloaded, magwell and chamber empty PCC Option 3 Time starts: Audible Signal.

Start position: HG: Standing facing up range hands above shoulders one foot touching x as demonstrated

PCC: Standing facing up range one foot touching x as demonstrated

Procedure: On signal engage targets while remaining in the demarcated area

PL1 will activate mover M7 it will disappear

RANGE OFFICER BRIEFING

