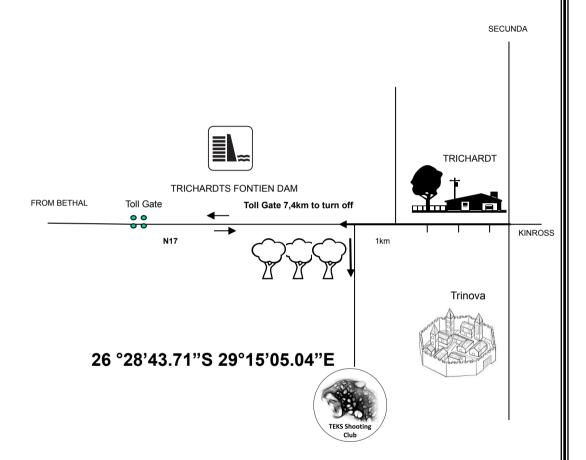
Teks Club shoot 3

1 April 2017

TEKS Shooting Club TRICHARDT

TEKS SHOOTING CLUB



STAGES

6 stages

125 rounds

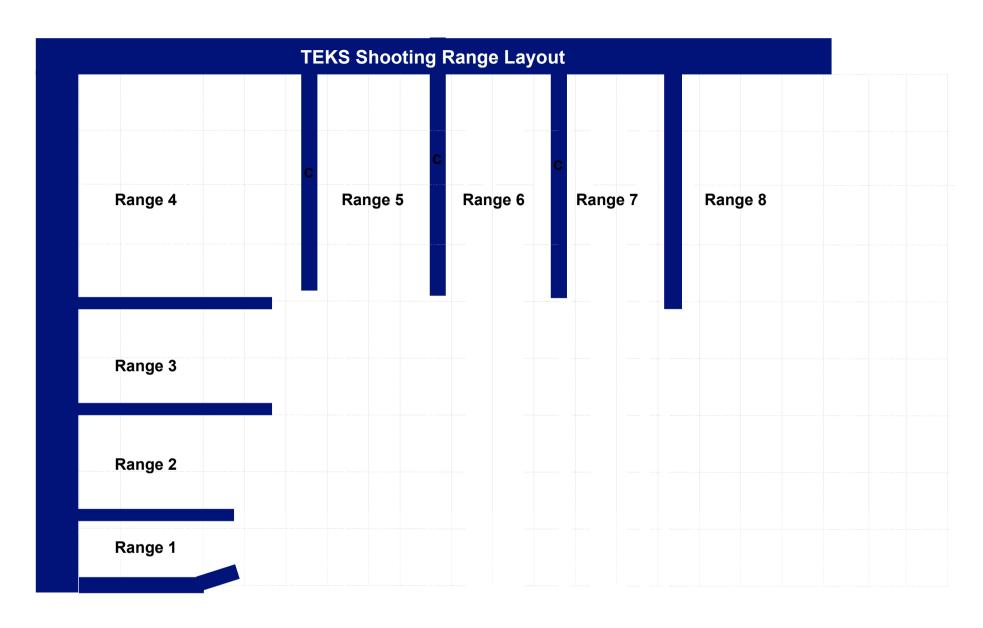
RULES

- The competition will be run according to the current IPSC rules.
- The wearing of eye and ear protection will be required during all stages of the match for participants and spectators
- No testing of the range equipment will be allowed prior to or during the match
- Additional non shoots or barricades may be added to stages to enhance safety of all competitors and spectators
- Registration takes place from 09:00 to 09:30
- Range building starts at 9:30

MATCH DIRECTOR: [Hendrik Engelbrecht]

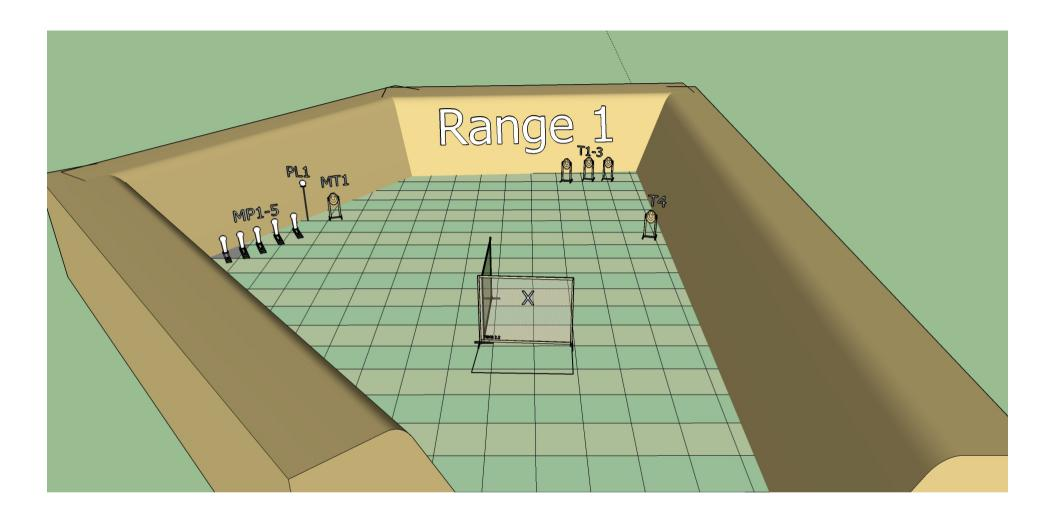
ARBITRATORS: Will be appointed on the day

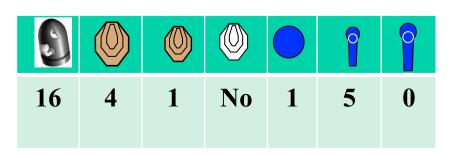
CHIEF RO: [Fanie Pretorius]





Safety
Area Parking Area
(OUTSIDE RANGE AREA)





Stage 1 Range 1: Distance: 7-15m


Ready condition: Gun loaded chamber empty.

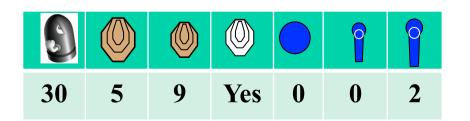
Time starts: Audible Signal

Start position: Both hands touching X as demonstrated

Procedure: On signal engage targets while remaining in the

demarcated area.





Stage 2 Range 3: Distance: 8m-12M

Ready condition:

Time starts: Audible Signal

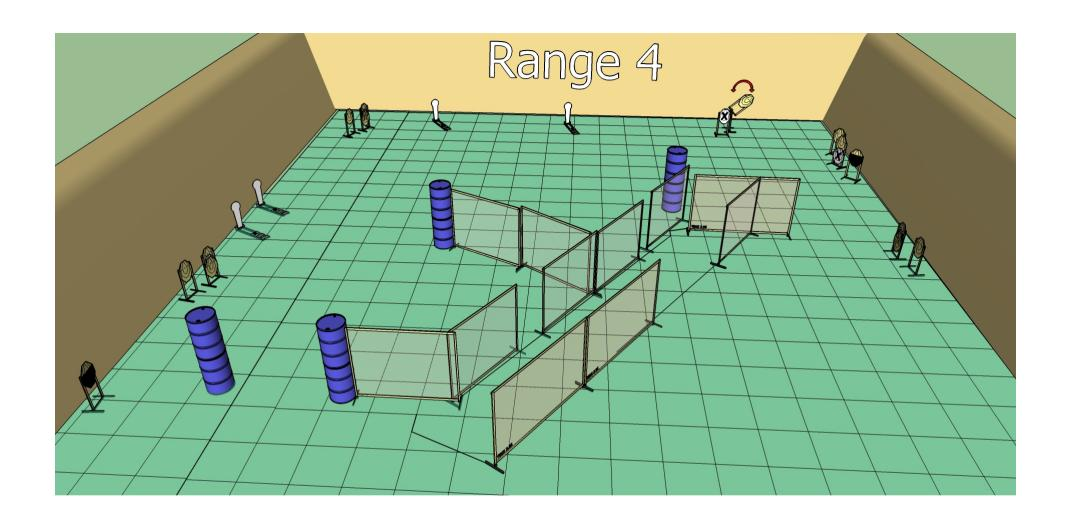
Start position: Standing in demarcated area,

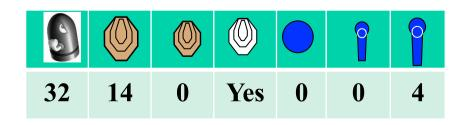
Hands raised above shoulders toes touching brandring as

demonstrated.

Procedure: On signal engage targets while remaining in

the demarcated area





Stage 3 Range 4: Distance: 8-12m

Ready condition:

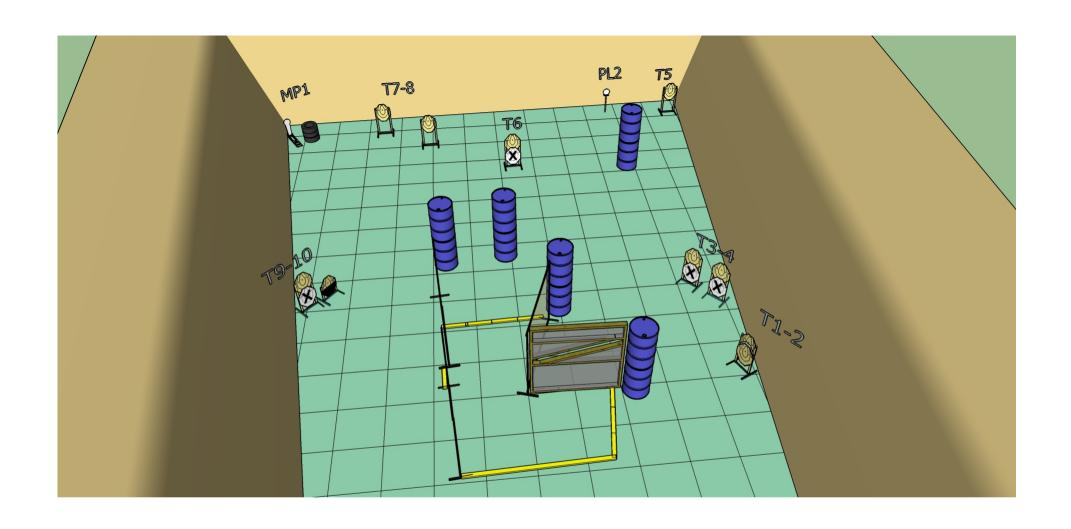
Time starts: Audible Signal

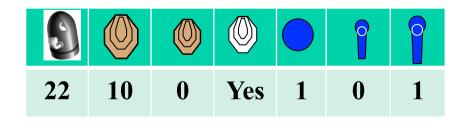
Start position: Standing anywhere in demarcated area.

Procedure: On signal engage targets while remaining in the demarcated

area

P4 will activate M1, M1 will remain visible.





Stage 4 Range 5 Distance: 4-12M


Ready condition:

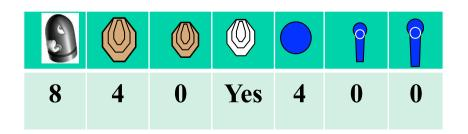
Time starts: Audible Signal

Start position: Standing anywhere in demarcated area.

Procedure: On signal engage targets while remaining in the demarcated

area.





Stage 5 Range 8: Distance: 10m

Ready condition:


Time starts: Audible Signal

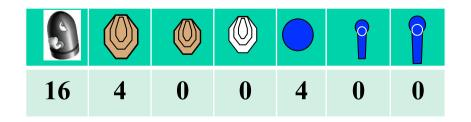
Start position: Standing in demarcated area.

Procedure: On signal engage targets while remaining in

the demarcated area.

P1 will activate M1, M1 will remain visible.





Stage 6 Range 8: Distance: 8m

Ready condition:

Time starts: Audible Signal

Start position: Standing in demarcated area.

Procedure: On signal engage targets, reload and reengadge targets while remaining in the designated area.

(Once freestyle once weak hand.)