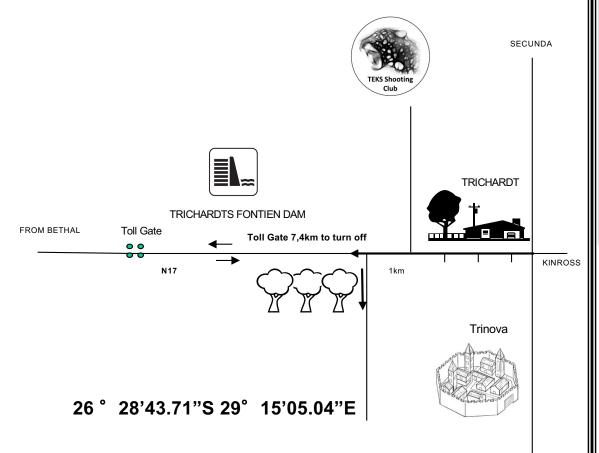
Teks Club shoot 5

4-5 June 2022

TEKS Shooting Club TRICHARDT

TEKS SHOOTING CLUB



STAGES

| Stage | Range | Rounds | |
|-------|-------|--------|--|
| 1 | 1 | 17 | |
| 2 | 2 | 24 | |
| 3 | 3 | 24 | |
| 4 | 4 | 34 | |
| 5 | 5 | 12 | |
| 6 | 6 | 9 | |
| 7 | 8 | 12 | |
| | | 132 | |
| | | | |
| | | | |

RULES

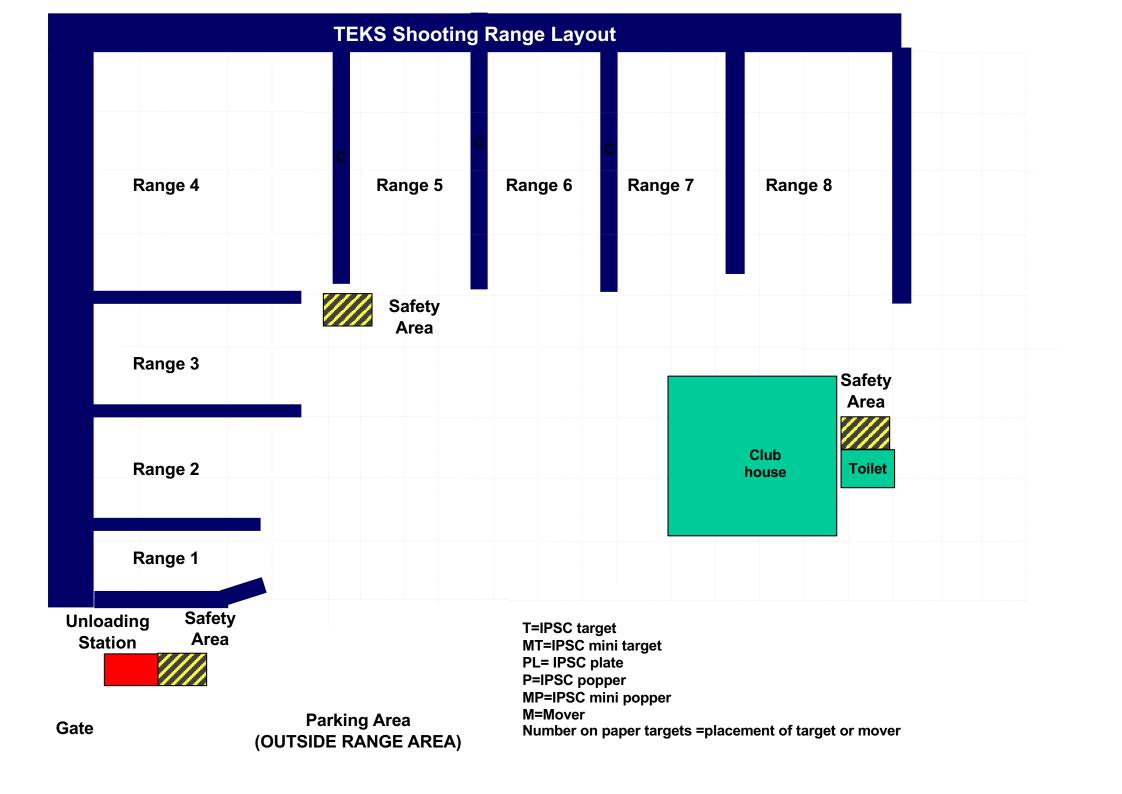
- The competition will be run according to the current IPSC rules.
- The wearing of eye and ear protection will be required during all stages of the match for participants and spectators
- Additional non shoots or barricades may be added to stages to enhance safety of all competitors and spectators
- Registration takes place from 08:30 to 08:45
- The RO briefing starts at 08:30
- The shooting competition commences 9:00

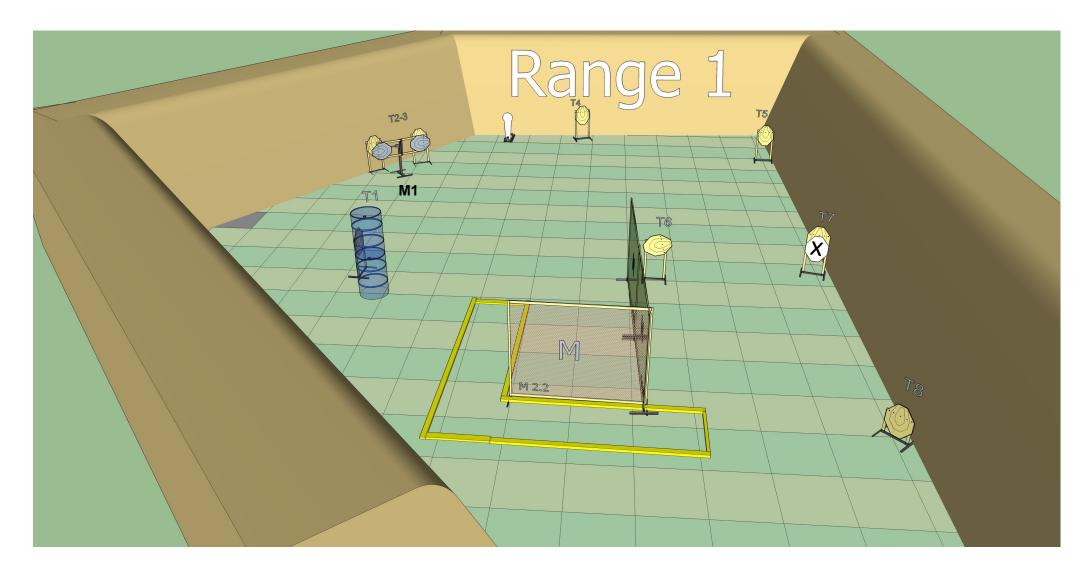
MATCH DIRECTOR: [Jan Strydom]

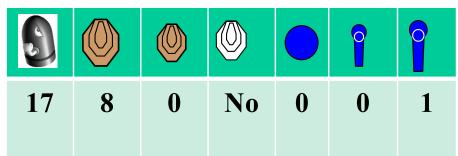
ARBITRATORS: Will be appointed on the day

RM: [Martin van Zyl]

STATS OFFICER: Madeleine Engelbrecht







Stage 1 Range 1: Distance: 4 -12 m

Ready condition: PCC :Option 1

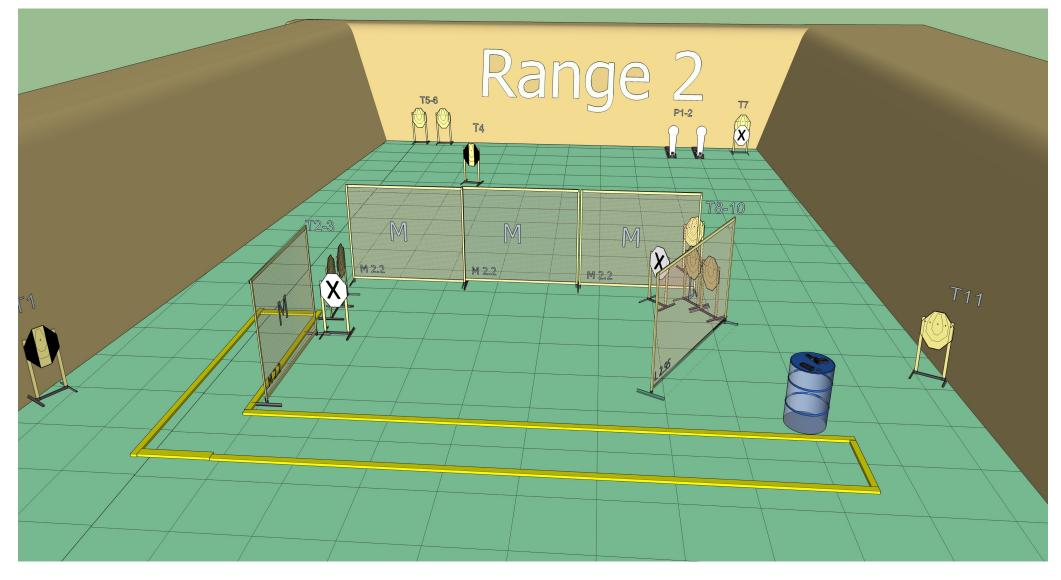
Time starts: Audible Signal

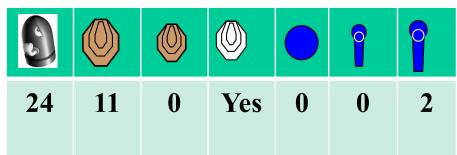
Start position: Standing anywhere in the demarcated area

facing downrange

Procedure: On signal engage targets while remaining in the demarcated area. P1 activate mover M1 . T2-T3 will remain

visible





Stage 2 Range 2: Distance: 3-18m

Ready condition HG Unloaded chamber and magwell empty placed on the drum as indicated with all magazines

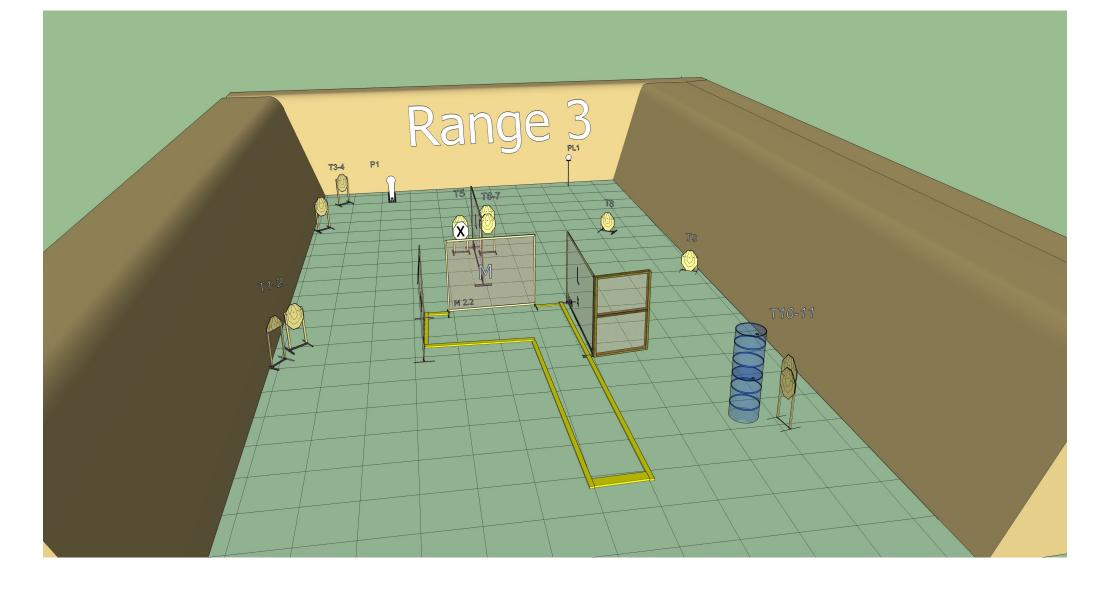
PCC: Option 3. Firearm placed on the drum with all magazines

Time starts: Audible Signal

Start position: Standing behind the drum

Procedure: On signal engage targets while remaining in the

demarcated area



24 11 0 Yes 1 0 1

Stage 3 Range 3: Distance: 12 M

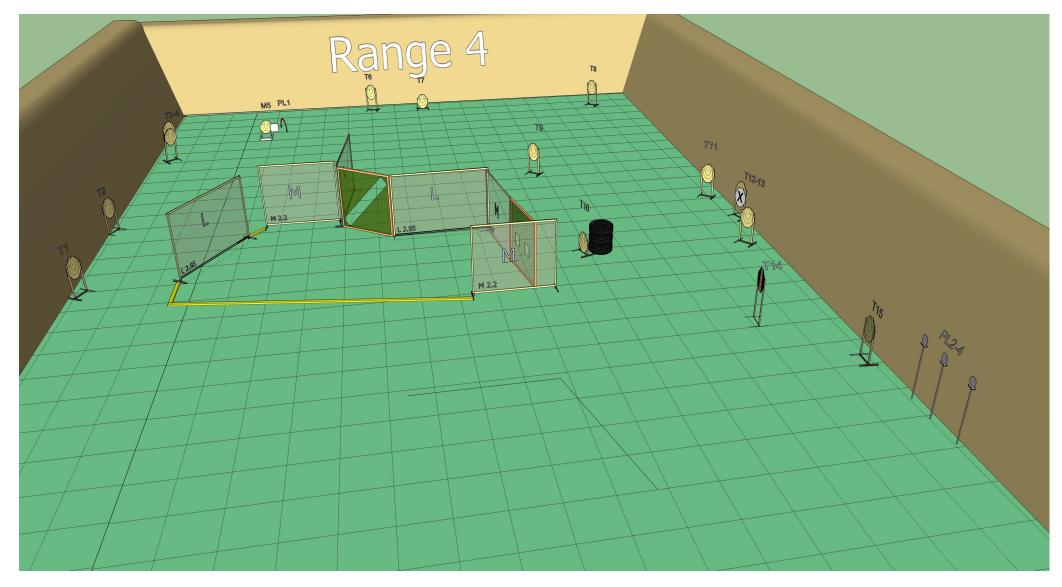
Ready condition: PCC option 1

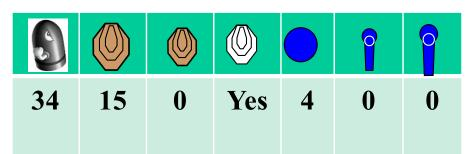
Time starts: Audible Signal

Start position: : HG both hands touching X PCC: Rifle barrel touching X as

demonstrated

Procedure: On signal engage targets while remaining in the demarcated area





Stage 4 Range 4: Distance: 3- 12M

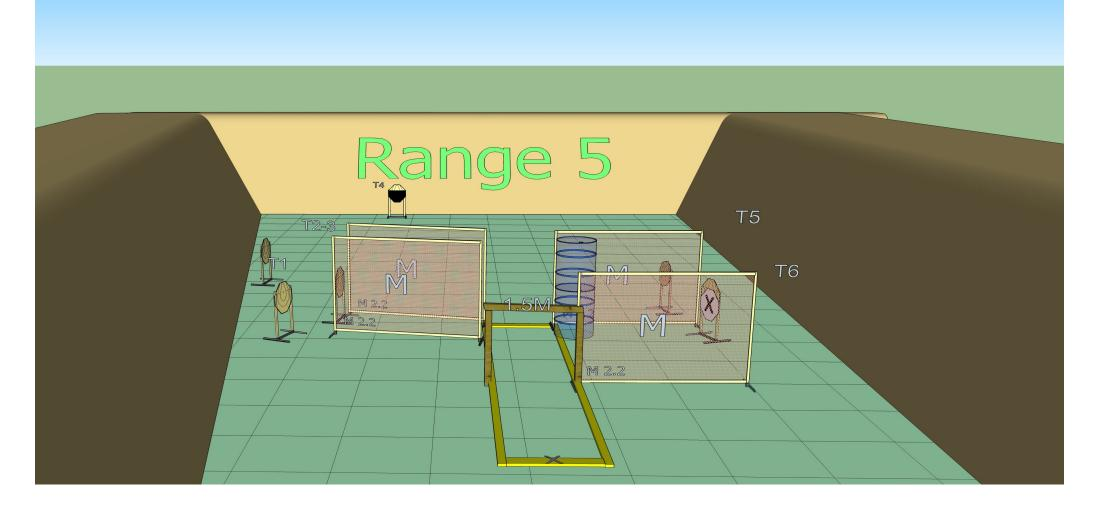
Ready condition:

PCC: Option 1.

Time starts: Audible Signal

Start position: Standing anywhere in the demarcated area facing downrange **Procedure**: On signal engage targets while remaining in the demarcated area

PL1 will activate M5 it will disappear



12 6 0 Yes 0 0 0

Stage 5 Range 5: Distance: M7-12


Ready condition :

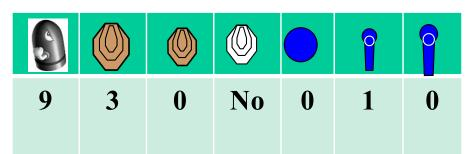
:PCC option 1

Time starts: Audible Signal

Start position: Standing both heels touching X

Procedure: On signal engage targets while remaining in the demarcated area





Stage 6 Range 6: Distance: 4-11M


Ready condition: Firearm loaded and placed on the ground as demonstrated

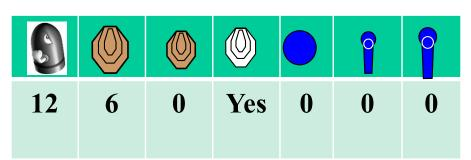
PCC Option 1

Time starts: Audible Signal

Start position: Shooter starts laying down in the demarcated area facing downrange Hands placed next to the firearm palms up.

Procedure: On signal engage targets while remaining in the laying possession





Stage 7 Range 8: Distance: 4-12M

Ready condition: HG unloaded, magwell and chamber empty PCC Option 3

Time starts: Audible Signal.

Start position: HG: Standing facing up range hands above shoulders one foot

touching x as demonstrated

PCC: Standing facing up range one foot touching x as demonstrated

Procedure: On signal engage targets while remaining in the demarcated area