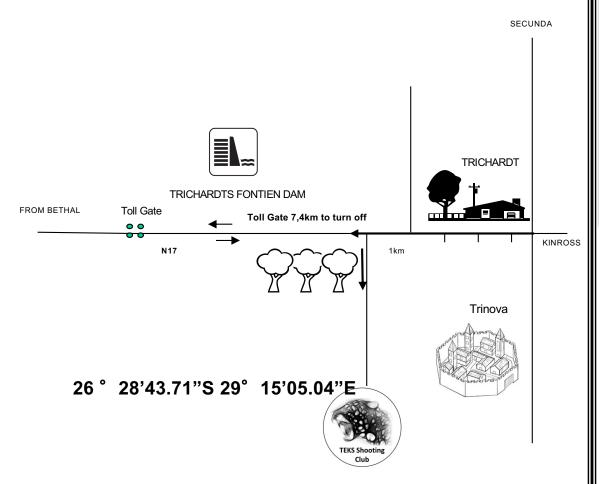
Teks Club 9

1-2 Oct 2022

TEKS Shooting Club TRICHARDT

TEKS SHOOTING CLUB



STAGES

Stage	Range	Rounds
1	1	18
2	2	21
3	3	24
4	5	24
5	6	12
6	7	9
7	8	31
		124

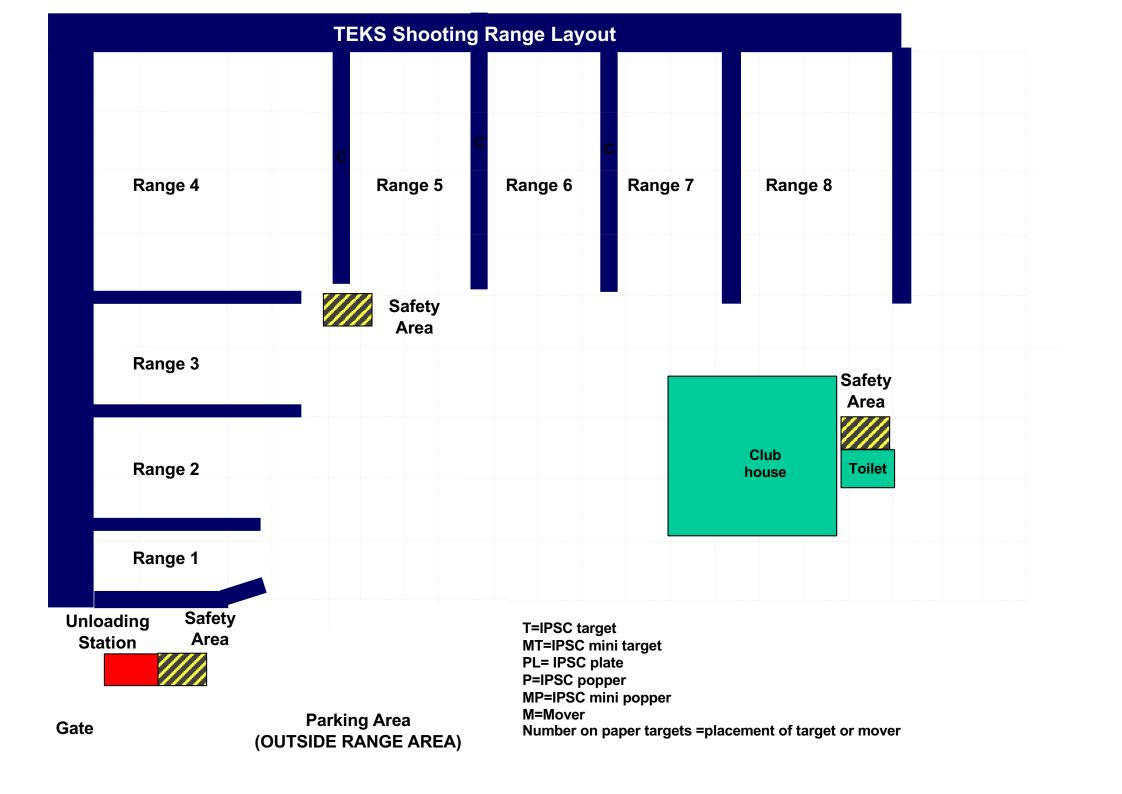
RULES

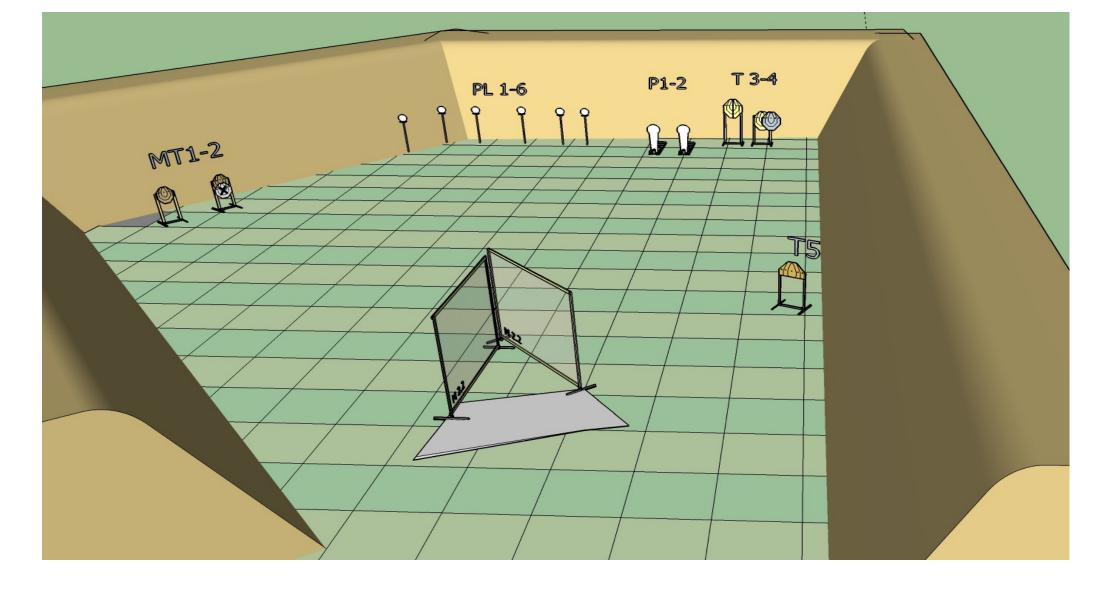
- The competition will be run according to the current IPSC rules.
- The wearing of eye and ear protection will be required during all stages of the match for participants and spectators
- Additional non shoots or barricades may be added to stages to enhance safety of all competitors and spectators
- Registration takes place from 08:30 to 08:45
- The RO briefing starts at 08:30
- The shooting competition commences 9:00

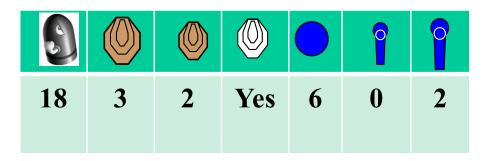
MATCH DIRECTOR: [Jan)

ARBITRATORS: Will be appointed on the day

RM: [Martin]







Stage 1 Range 1: Distance: 4-15m

Ready condition:.

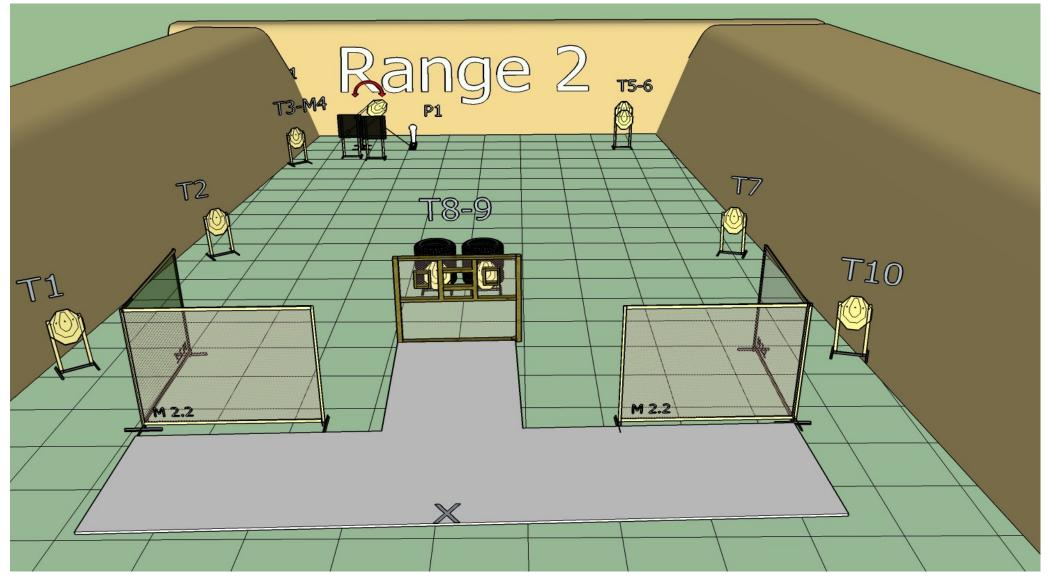
PCC option:1

Time starts: Audible Signal.

Start position: Start anywhere in demarcated area

Procedure: On signal engage targets while remaining in the

demarcated area.



21 10 0 No 0 1

Stage 2 Range 2: Distance: 3-12m

Ready condition: Magwell and chamber empty


PCC option 3

Time starts: Audible Signal.

Start position: Hands raised above shoulders, heels touching X.

Procedure: On signal engage targets while remaining in the demarcated area.

P1 will activate M4 M4 will remain visible.



24 11 0 Yes 0 0 2

Stage 3 Range 3: Distance: 2-15m

Ready condition:

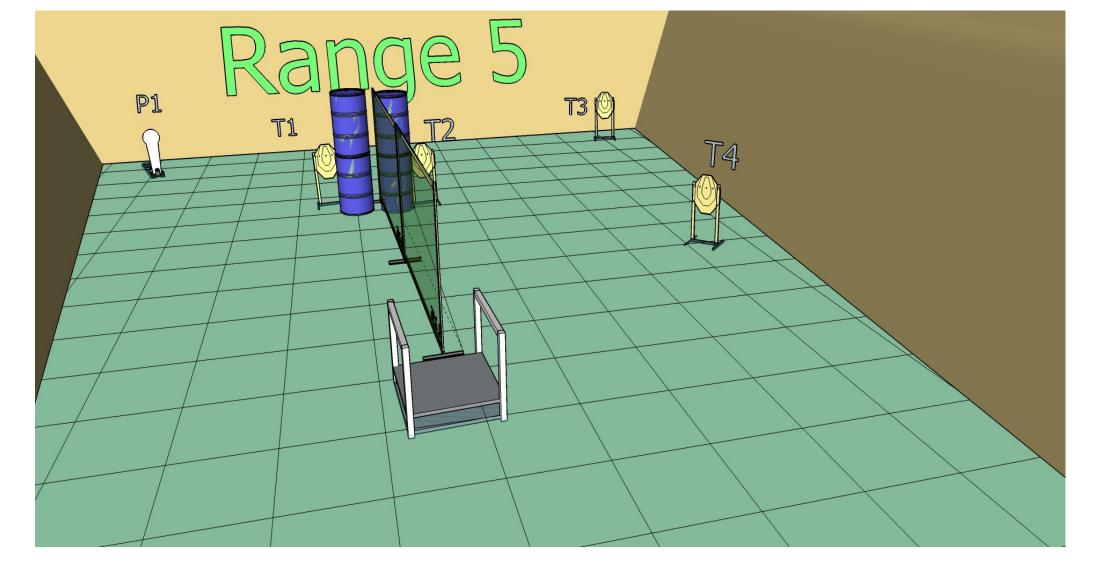
Pcc Option 2

Time starts: Audible Signal

Start position: Heels touching A as demonstrated

Procedure: On signal engage targets while remaining in the demarcated

area.



9 4 0 No 0 1

Stage 4 Range 5 Distance: 5-12M

Ready condition:

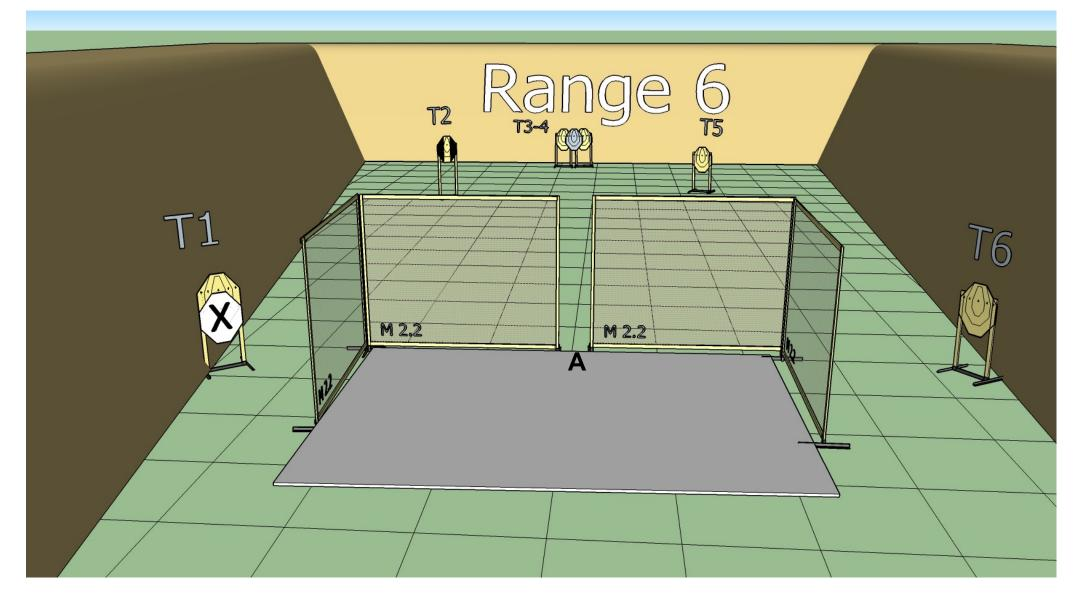
Pcc Option 1

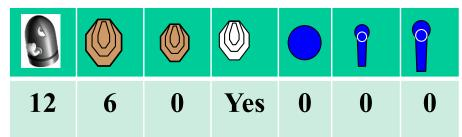
Time starts: Audible Signal

Start position: Standing unsupported on the platform.

Procedure: On signal engage targets while remaining in the demarcated area

(unsupported).





Stage 5 Range 6: Distance:

Ready condition:

Pcc option 1

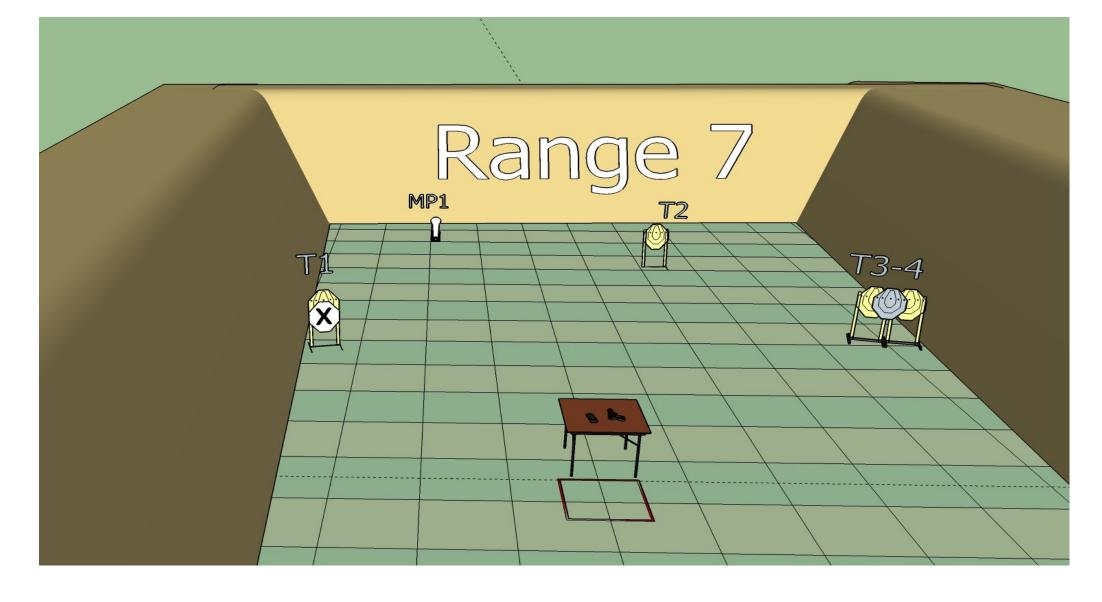
Time starts: Audible Signal

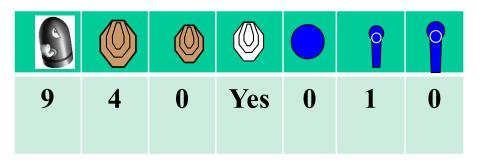
Start position: Handgun Hands raised above shoulders

Start position PCC Toes touching A Procedure: On signal engage targets while remaining in the

3-15m

demarcated area.





Stage 6 Range 7: Distance: 4-10M

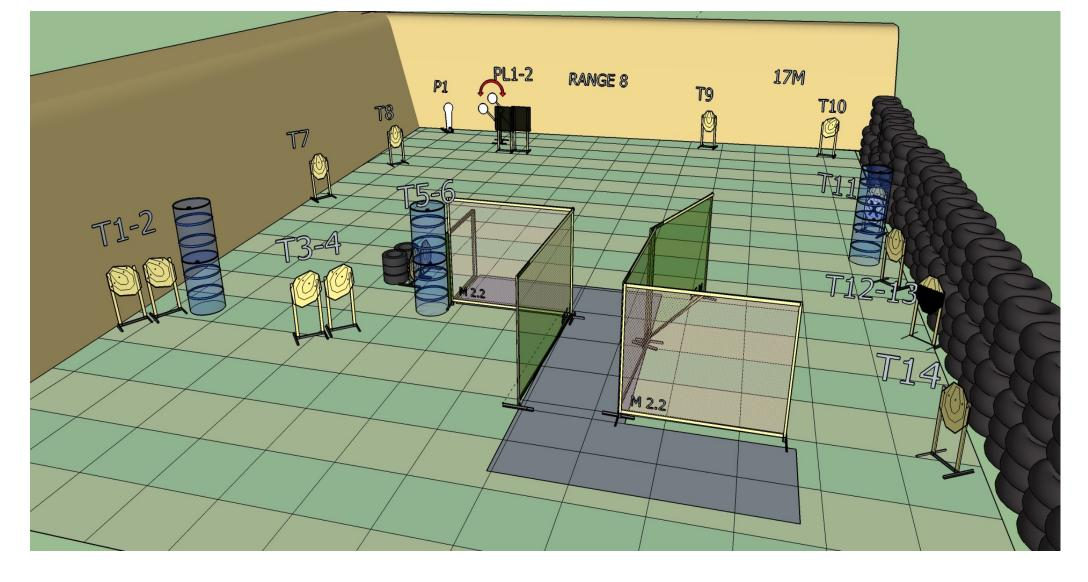
Ready condition: HG unloaded and placed on table with all magazine's to be used as demonstrated.

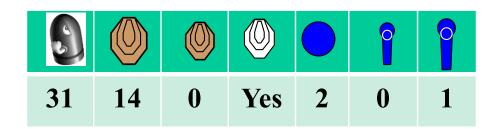
PCC Option 3

Time starts: Audible Signal

Start position: Hands raised above shoulders.

Procedure: On signal engage targets while remaining in the demarcated area.





Stage 7 Range 8: Distance: 2-15m

Ready condition:

Time starts: Audible Signal

Start position:. Start anywhere in demarcated area

Procedure: On signal engage targets while remaining in the demarcated

area. P1 will activate PL1-2 they will remain visible.