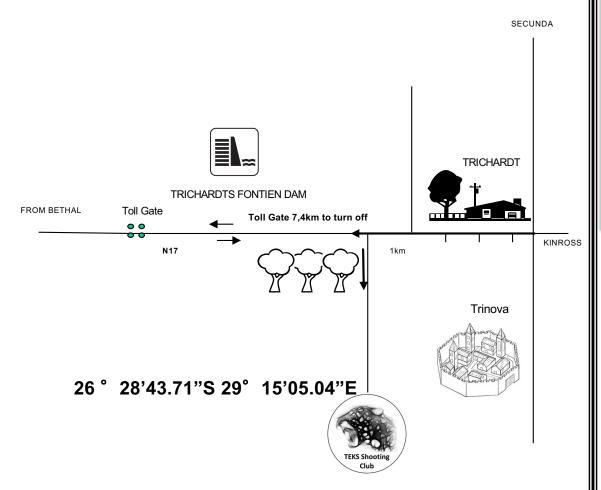
Teks Club shoot 4

06-07 May 2023

TEKS Shooting Club TRICHARDT

TEKS SHOOTING CLUB



STAGES

Stage	Range	Rounds		
1	1	20		
2	2	24		
3	3	18		
4	4	30		
5	5	9		
6	6	12		
7	8	24		
		137		

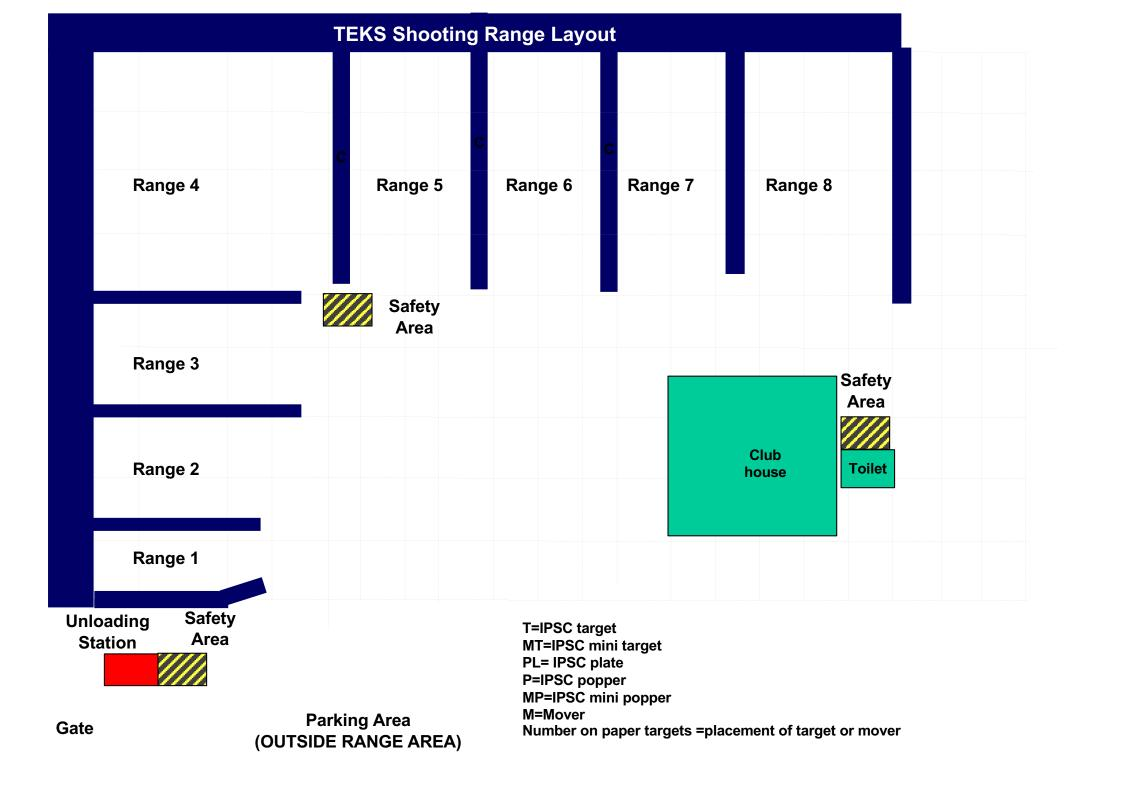
RULES

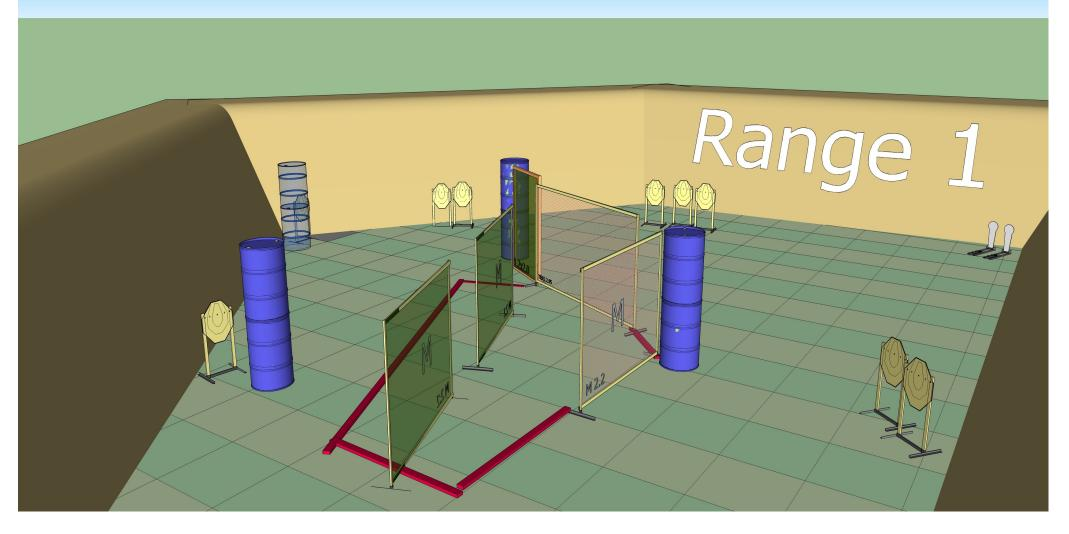
- The competition will be run according to the current IPSC rules.
- The wearing of eye and ear protection will be required during all stages of the match for participants and spectators
- Additional non shoots or barricades may be added to stages to enhance safety of all competitors and spectators
- Registration takes place from 08:30 to 08:45
- The RO briefing starts at 08:30
- The shooting competition commences 09:00

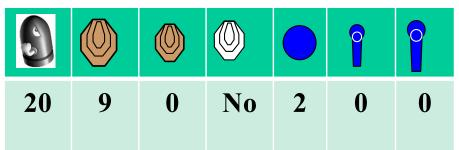
MATCH DIRECTOR: Jan Strydom

ARBITRATORS: Will be appointed on the day

RM: Martin van Zyl







Stage 1 Range 1

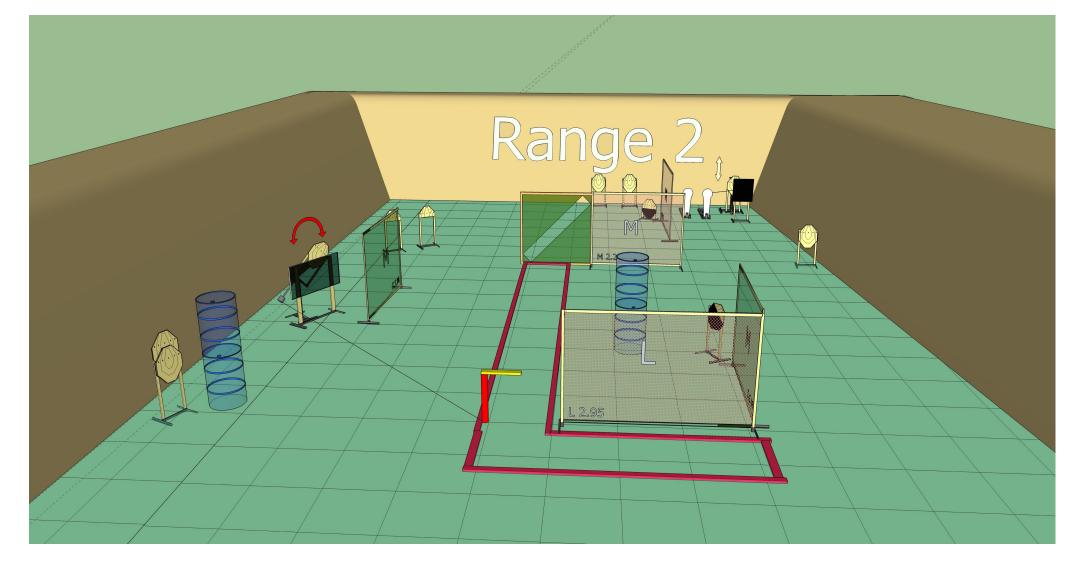
Ready condition:

PCC: Option 1.

Time starts: Audible Signal

Start position: Standing relaxed anywhere in the demarcated area facing downrange as demonstrated. **Procedure:** On signal engage targets while

remaining in the demarcated area.



24 11 0 No 0 2

Stage 2 Range 2:

Ready condition: HG loaded chamber empty

PCC: Option 2


Time starts: Audible Signal

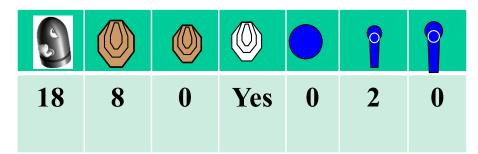
Start position: Standing relaxed facing downrange as demonstrated.

Procedure: On signal engage targets while remaining in the demarcated area.

Popper 2 will activate bobber it will disappear, pulling gate will activate swinger it will

remain visible.





Stage 3 Range 3:

Ready condition:

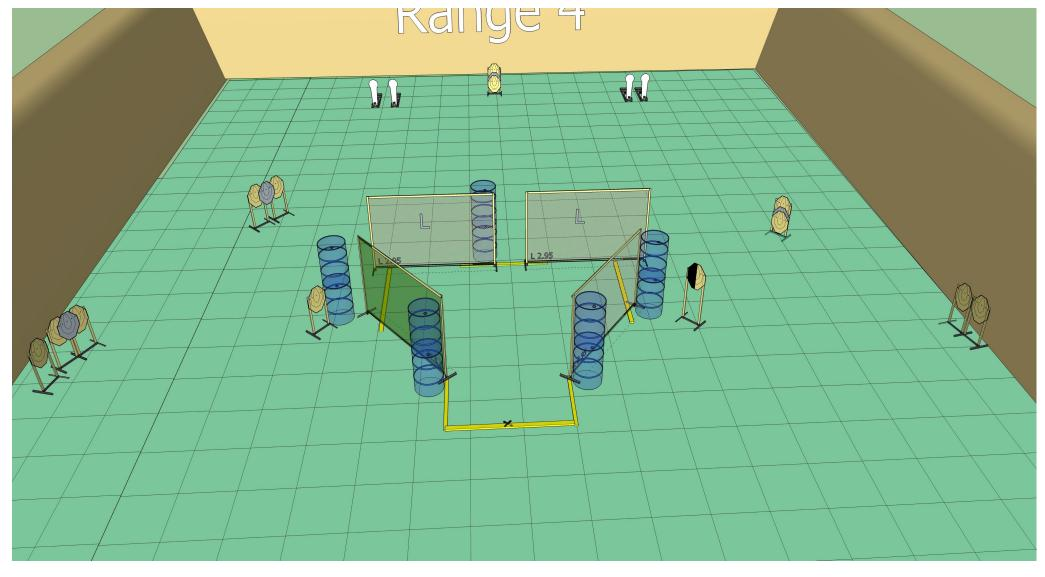
PCC: Option 1

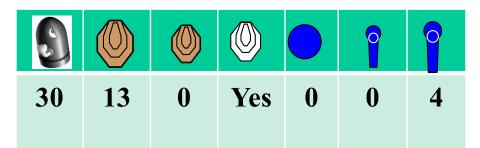
Time starts: Audible Signal

Start position: Sitting relaxed back against backrest facing directly downrange as

demonstrated.

Procedure: On signal engage targets while remaining in the demarcated area





Stage 4 Range 4: Distance: 4-16 M

Ready condition:


PCC: Option 3

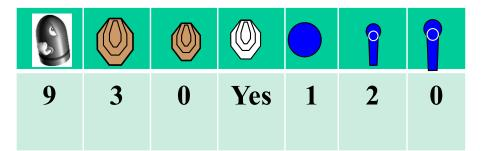
Time starts: Audible Signal

Start position: Standing relaxed heels touching X facing downrange as

demonstrated.

Procedure: On signal engage targets while remaining in the demarcated area.





Stage 5 Range 5:

Ready condition:

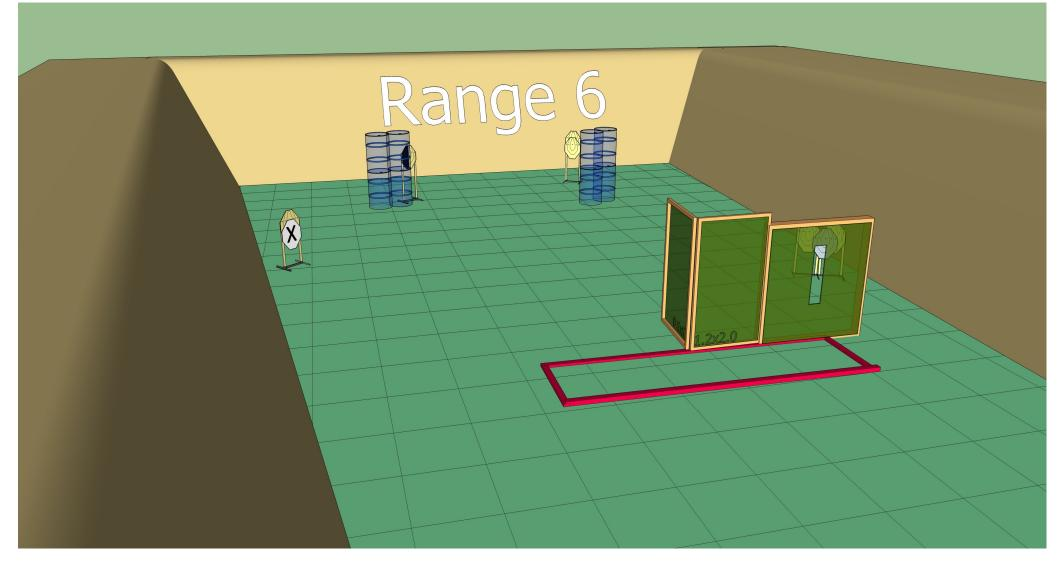
PCC: Option 1

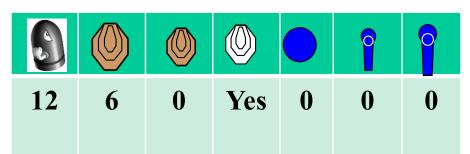
Time starts: Audible Signal

Start position: Standing in the demarcated area facing downrange as

demonstrated.

Procedure: On signal engage targets while remaining in the demarcated area





Stage 6 Range 6:

Ready condition: Loaded chamber empty

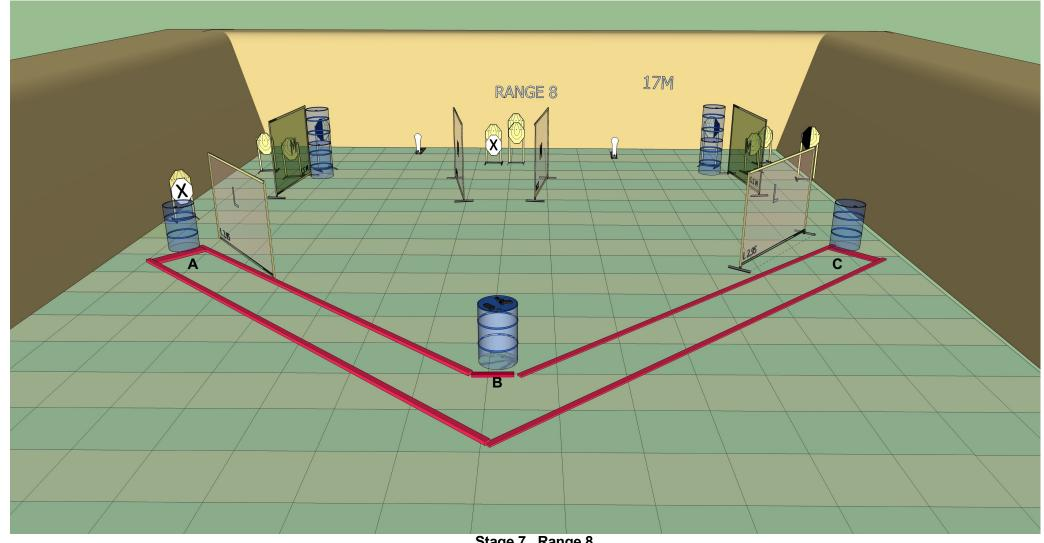
PCC: Option 2

Time starts: Audible Signal

Start position: HG: Arms crossed hands on shoulders Standing anywhere in

the demarcated area facing downrange as demonstrated.

Procedure: On signal engage targets while remaining in the demarcated area



24 0 0 11 Yes

Stage 7 Range 8

Ready condition: HG unloaded no mag inserted

PCC: Option 3

Time starts: Audible Signal

Start position: Standing relaxed anywhere in the demarcated area facing downrange as demonstrated.

Procedure: On signal engage all targets while remaining in the demarcated

area

Firearm: To be placed on drum B as demonstrated. Mags to be placed on any of the drums or all drums